

#### SCORE BY QUARTERS

Team	1st	2nd	3rd	4th	Total
Texas St.	14	14	0	10	38
ULM	0	0	14	3	17

### SCORING SUMMARY

Qtr	Time	Scoring Play	V-H
1st	07:25	TXS - #88 D.Hankins 3 yd rush (#36 M.Shipley kick), 9-76, 03:57	7-0
1st	01:55	TXS - #2 K.Wilson 41 yd pass from #3 J.McCloud (#36 M.Shipley kick), 1-41, 00:08	14-0
2nd	12:04	TXS - #3 J.McCloud 6 yd rush (#36 M.Shipley kick), 6-33, 02:56	21-0
2nd	00:12	TXS - #8 B.Jackson 2 yd rush (#36 M.Shipley kick), 14-83, 03:52	28-0
3rd	07:48	ULM - #22 A.Hardy 1 yd rush (#99 M.Larson kick), 13-75, 07:12	28-7
3rd	02:38	ULM - #22 A.Hardy 1 yd rush (#99 M.Larson kick), 9-63, 03:49	28-14
4th	08:28	TXS - #36 M.Shipley 32 yd FG, 6-18, 03:27	31-14
4th	06:02	ULM - #99 M.Larson 31 yd FG, 8-62, 02:26	31-17
4th	00:56	TXS - #8 B.Jackson 13 yd rush (#36 M.Shipley kick), 10-75, 05:05	38-17

#### TIME DETAILS

Kickoff time: 11:08 AM End of Game: 02:15 PM Total elapsed: 03:06


#### OFFICIALS

Referee: Marshall Lewis Umpire: Stanford Jackson Linesman: Brett Denton Line judge: Travis Muhammad Back judge: Jay Earnhardt Field judge: Terrence McClain Side judge: Andrew Bolognese Center judge: Dustin Whitehead Replay Official: Delbert Bell

#### WEATHER

Weather: Rain 68 F Wind: North East 4 mph





## FULL GAME

## TEXAS ST.

RUSHING	No.	Gain	Loss	Net	TD	Lg	Avg
Brad Jackson	17	127	1	126	2	18	7.4
Deion Hankins	16	120	3	117	1	47	7.3
Ismail Mahdi	9	49	4	45	0	17	5.0
Lincoln Pare	7	32	1	31	0	15	4.4
Torrance Burgess Jr.	3	9	2	7	0	9	2.3
Jordan McCloud	2	6	6	0	1	6	0.0
Total	s: 54	343	17	326	4	47	6.0

PASSING		C-A-	-	Yds	TI	D	Lo	ng	Sack
Brad Jackson		4-9-	0	16	0	)		9	0
Jordan McCloud		4-5-	0	56	1		4	1	1
	Totals:	8-14	-0	72	1		4	11	1
RECEIVING		TAR	No	. Yar	ds	YA	C	TD	Long
Joey Hobert		7	4	1:	3	9	)	0	9
Kole Wilson		4	3	5	3	3	5	1	41
Ismail Mahdi		1	1	6	;	1	1	0	6
Konner Fox		1	0	C	)	C	)	0	0
Titus Lyons		1	0	C	)	C	)	0	0
	Totals:	14	8	7	2	5	5	1	41

PUNTING

Texas St. - Joey Hobert 1-0, Deion Hankins 1-0 ULM - Aidan Armenta 1-0, Ahmad Hardy 2-1

Date: Nov 09, 2024
Site: Monroe, Louisiana
Stadium: Malone Stadium
Attendance: 13720

#### ULM

RUSHING		No.	Gain	Loss	Net	TD	Lg	Avg
Ahmad Hardy		20	107	2	105	2	48	5.2
James Jones		7	33	3	30	0	20	4.3
Bennett Galloway		3	25	0	25	0	13	8.3
Davon Wells		1	7	0	7	0	7	7.0
Hunter Herring		2	3	0	3	0	2	1.5
TEAM		1	0	4	-4	0	0	-4.0
Aidan Armenta		6	12	19	-7	0	12	-1.2
	Totals:	40	187	28	159	2	48	4.0
PASSING	•	С	-A-I	Yds	TD	Lon	g	Sack
Aidan Armenta		13	-24-1	119	0	17	,	3
	Totals:	13	-24-1	119	0	17	,	3

RECEIVING			TAR	No.	Yards	YA	AC	TD	Long
Davon Wells			4	3	37	1	1	0	15
Nate Sullivan Jr.			2	2	27	2	3	0	17
Wesley Campbell VI			3	2	20	-	7	0	12
Julian Nixon			3	2	12	(	)	0	14
Jake Godfrey			2	2	2	3	3	0	4
Artis Cole			4	1	15	4	1	0	15
Tyler Griffin			4	1	6	1	1	0	6
Ahmad Hardy			1	0	0	(	)	0	0
Bennett Galloway			1	0	0	(	)	0	0
	Tot	als:	24	13	119	3	5	0	17
PUNTING			No.	Yds	Avg	Lo	ng	In20	ТВ
Makenzie Ryan			5	199	39.8	4	3	1	0
	Tot	als:	5	199	39.8	4	3	1	0
RETURNS		Pun	t	I	Kickoff		In		cept
	No	Yds	s Lg	No	Yds	Lg	No	Yd	s Lg
Totals:	0	0	0	0	0	0	0	0	0

Lars Rau	6	237	39.5	5	5	3	0				
	Totals:							3	0		
RETURNS		Pun	t	ł	Cickof	f	Intercept				
	No	Yds	Lg	No	Yds	Lg	No	Yds	Lg		
Joey Hobert	1	0	0	0	0	0	0	0	0		
Ismail Mahdi	0	0	0	1	18	18	0	0	0		
Kole Wilson	0	0	0	2	41	22	0	0	0		
Trez Moore	0	0	0	0	0	0	1	0	0		
Totals: 1 0				3	59	22	1	0	0		
FIELD GOALS		-	Qtr	Ti	ime	Di	st	Res	sult		
Mason Shipley			4th	80	08:28		2	GO	OD		
KICKOFFS		-	No.	Ya	rds	Avg		тв	ОВ		
Brendan Franke			7	44	41	63.0	)	5	0		
ALL-PURPOSE		-	Rush	Rc	v KR	P	R	IR	Total		
Brad Jackson			126	0	0	C	)	0	126		
Deion Hankins			117	0	0	C	)	0	117		
Kole Wilson			0	53	41	C	)	0	94		
Ismail Mahdi			45	6	18	0	)	0	69		
FUMBLES				-	-						

No. Yds Avg Long In20 TB

FIELD GOALS	Qtr	Tim	e	Dist	R	esult
Max Larson	4th	06:0	)2	31	G	OOD
KICKOFFS	No.	Yard	s	Avg	тв	OB
Max Larson	4	244		61.0	1	0
ALL-PURPOSE	Rush	Rcv	KR	PR	IR	Total
Ahmad Hardy	105	0	0	0	0	105
Davon Wells	7	37	0	0	0	44
James Jones	30	0	0	0	0	30
Nate Sullivan Jr.	0	27	0	0	0	27





Bachlong188Pashing02Persiting02Persiting326159Buchling Attempts5440Average Per Ruch6.04.0Ruchling Touchdows42Yack Gairoe Rushing7428Ruchling Touchdows72119Vack Lost Rushing5150Average Per Competions5150Average Per Competions9.09.2Pessing Touchdows10Vactage per Competions9.09.2Pessing Touchdows10Total offense plays6864Average Per Competion9.06.2Total offense plays6864Average Touchdows2.53.8Total offense plays6864Average Touchdows2.53.8Total offense plays6.86.1Average Touchdows2.53.8Touchdows2.53.8Touchdows3.53.8Natage Gain Per Part35.53.8Natage Gain Per Nat3.61.0Touchdows00.0Touchdows3.61.0Natage Gain Per Nat3.61.0Natage Gain Per Nat3.61.0Average Varias Per Vent35.63.0Natage Gain Per Nat3.61.0Natage Gain Per Nat3.61.0Natage Gain Per Natage3.61.0Natage Gain Per	FULL GAME	TXS	ULM
Passing38Pessing20159Rushing Allampis2440Rushing Tochrbörens440Rushing Tochrbörens42Varde Gained Dushing3431167Varde Gained Dushing72119Compelense-Attempts-Int8-14.05.0Varenge Per Kompletion9.09.2Varenge Varknes9.84.3Varenge Varknes9.84.3Varenge Varknes9.53.8Varenge Varknes9.53.8Varenge Varknes9.53.8Varenge Varknes9.53.8Varenge Varknes9.00.0Varenge Per Neth9.00.0Varenge Per Neth9.0	FIRST DOWNS	21	18
Panal Privators02Per VANDS PASHING326159RU YANDS PASHING5440Avarage Par Bushing6.04.0Rushing Touchdows4.02Yards Gained Rushing343167Yards Calined Rushing7.138VARDS PASSING7.2119Completions Attompts Int5.03.24-11Average Per Completion9.09.2Passing Touchdowrs10OTAL OFFENSE YARDS38864Average Per Completion5.94.3Passing Touchdowrs5.94.3UTIS J OFFENSE YARDS5.94.3UTIS J OFFENSE YARDS5.92.5Passing Touchdowrs5.52.5UTIS S'ARDS3.01So Yards5.93.0Net Sy ADS6.2375.199Average Per Play3.0.53.0.8Net Sy ADS3.0.53.0.8Net Sy ADS3.0.13.0.1S	Rushing	18	8
Nerry ADDS RUSHING326159Bushing Attempts6440Norage Per Rush6040Rushing Touchdowns42Yards Gained Rushing1728Yards Gained Rushing72119Completions-Attempts-Int8-14.05.0Average Per Attompts5.15.0Average Per Attompts9.09.2Passing Touchdowns10OrthOLOFENEX PARS3864Average Per Attompt5.94.3Average Per Attompt5.94.3Average Per Rush6.864Average Der Rush5.52.5Passing Touchdowns5.53.8Wareng Cain Per Play3.83.8Average Mark Namer-Lost3.06.1Paralities: Invineer-Yades3.63.8Naverage Mark Namer-Lost3.53.8.8Naverage Varis Per Punt3.53.8Inside 207.4414.244Average Varis Per Rush6.8.06.1.0Touchbacks51Fair catch4040Average Per Rush5.91Average Per Rush5.91Average Per Rush5.91Average Per Rush6.8.06.1.0Naverage Per Rush6.90.0Average Per Rush5.91Average Per Rush1.0.00.0Average Per Rush1.0.40.4Average Per Rush6.00.0Average	Passing	3	8
Bashing Natemptis5440Average Per Ruch6.04.0Average Per Ruchdowns42Vards Galond Fushing343187Vards Galond Fushing343187Vards Calond Fushing72119Completions-Attemptish184.0013.24.1Average Per Completion9.09.2Pasing Touchdowns10COTAL OFENSE YARDS39.8278Total offense plays6.86.4Average Rei Completion9.06.1Total offense plays6.86.4Average Rei Completion9.06.1Pasing Touchdowns10COTAL OFENSE YARDS5.52.5Coll offense plays6.86.1Average Vards Per Play5.94.3UNINES YARDS6.2375.199Average Yards Per Play30.530.8Inside 2031Outres Yards7.4114.24Average Yards Per Play5.06.1Stards10Could Stards51Inside 2031Stards10Could Stards51Far catch44Average Yards Per Play0.0Vards Yards Per Koloff6.00.0Could Stards51Pari Catch Yards9.60.0Vards Yards Per Koloff10.00.0Could Stards510.0Vards	Penalty	0	2
Average Per Fush6.04.0Pushing Touchdowns42Yards Gained Rushing7128Yards Calard Rushing72119Compeliones-Attempta-Int8-14.013.24-1Average Per Attempta5.15.0Average Per Completion9.09.2Passing Touchdowns00OTAL OFFENSE YARDS3862.78Total offense plays6.86.4Average Per Completion2.06.1Average Per Completion2.06.1Total offense plays6.235.55Average Gain Per Play5.952.45Purts-YARDS6.2375.199Average Gain Per Play3.9.539.8Naverage Gain Per Play3.9.539.8Naverage Yards Per Purt39.539.8Inside 20310Touchbacks00Pari atch4.04.0Varage Per Kickoff6.311Average Yards Per Kickoff6.3061.1Average Yards Per Kickoff3.60Naverage Yards Per Kickoff3.60Average Park Per Kickoff6.00Average Park Per Kickoff0.00.0Average Park Per Kickoff<	NET YARDS RUSHING	326	159
Rushing42Yards Gained Rushing343187Yards Gained Rushing728Vert Yards Da Nashing72119Complotions Attompts Int61401324-11Average Per Complotion9.09.2Passing Touchdowns10OTAL OFFENSE YARDS398278Cital offense plays6864Average Complotion2.06.1Cital offense plays5.94.3Average Gain Par Play5.94.3Winber: Number-Vards5.552.5VINTS-YARDS6.2375.199Average Vards Per Purt39.539.8Nards Per Purt39.539.8Nards Per Purt39.539.8Staff Per Purt6.3.061.0Solv Arads10Ortscherks63.061.0Paradies Per Kokoff63.061.0Nards Per Kokoff63.061.0Nards Per Kokoff63.061.0Nards Per Kokoff63.061.0Nards Per Kokoff63.061.0Nards Per Kokoff63.060.0Paradies Per Kokoff63.061.0Nards Per Kokoff63.061.0Nards Per Kokoff63.060.0Paradies Per Kokoff63.060.0Paradies Per Kokoff63.060.0Paradies Paradies10.060.0Paradies Paradies63.060.0Paradies Paradies63.060.0 <td>Rushing Attempts</td> <td>54</td> <td>40</td>	Rushing Attempts	54	40
Yaris Cashwar143187Yaris Lashwar1728Vert YARDS PASSING72119Completions-Attempts-Int814013-24-1Average Per Kampletion9.09.2Passing Touchdowns10TOTAL OFFENSE YARDS386278Total offense plays6.94.3Average Per Kampletion2.06.1Average Gain Per Play5.94.3Total offense plays6.275.9Vareage Gain Per Play5.94.3Combiention Parker3.53.98Nerage Sard Per Purt39.539.8Nerage Yards Per Purt39.539.8Nerage Yards Per Purt39.539.8Inside 2031O'Louchdeaks7.4414.244Average Yards Per Kikkoff63.061.0Nerage Per Retur0.00.0Couchdeaks51Fair Catch Yards1.60.0Vareage Vards Per Kikkoff0.00.0Vareage Vards0.0<	Average Per Rush	6.0	4.0
Yards Lost Rushing1728Verta VARDS PASSING72119Compiletions-Attempts Int8.14013.24-1Average Per Compiletion5.15.0Average Per Compiletions9.09.2Passing Touchdowns10Total offense plays6864Average Ber Compiletions5.94.3Total offense plays6864Average Gain Per Play5.94.3Total offense plays62.37519Average Yards Per Play5.552.5Parallies: Number-Yards55.53.93.8NumSr-ARDS62.37519Average Yards Per Punt39.539.8Touchbacks00Fair catch44.4QCKOFF-YARDS7.4414.244Average Yards Per Kickoff63.061.0Nerdage Par Kickoff63.061.0Verage Yards Per Kickoff63.061.0Nerdage Per Kickoff63.061.0Verage Par Ber Mann0.00.0Fair catch4040Verage Per Retur0.00.0Outchbacks51Touchbacks51Per Retur1.0-00.0Average Per Retur0.00.0Average Per Retur0.00.0Average Per Retur1.0-00.0Average Per Retur0.00.0Average Per Retur0.00.0Catch Yards0.00.0A	Rushing Touchdowns	4	2
NET YARDS PASSING72119Completions-Attempts-Int814-032-24-1Average Per Katempt5.09.09.2Passing Touchdowns000FOTAL OFFENSE YARDS388278384Average Par Idonse plays68644Average Gain Per Bay6.86.13Total offense plays6.2375.194.3Average Gain Per Bay6.2375.193.9.8Parallatis: Kumber-Lost9.9.59.9.83.9.8Parallatis: Kumber-Yards3.9.53.9.81Net Yards Per Punt3.9.53.9.811Net Yards Per Punt3.9.53.9.811Touchbacks00011Touchbacks10001Touchbacks516111Vards Per Kickoff3.061.0000Touchbacks511111Vards Per Kickoff4000000Touchbacks513.591111Vards Per Return0.00.00 <t< td=""><td>Yards Gained Rushing</td><td>343</td><td>187</td></t<>	Yards Gained Rushing	343	187
Completions-Attempts-Int8-14-013-24-1Average Per Completion9.09.2Passing Touchdowns10Passing Touchdowns10Total offense plays8864Average Gain Per Play5.94.3Total offense plays6864Average Gain Per Play5.94.3Tumbles : Number-Yards5.552.5PUNES-YADDS62.2375.199Average Vards Per Punt39.539.8Inside 203110 for ads Per Punt39.539.8Inside 203150 Yards10Touchbacks00Per reth360Average Yards5.41Straker Per Punt39.539.8Inside 2031Straker Per Punt39.539.8Inside 2031Straker Per Punt00Naverage Yards Per Kickoff44CCKOF-YANDS7.4414.244Average Yards Per Kickoff360Vards Per Kickoff10-00.0Coldoff strums: Number Yards TD10-00.0Vards Per Return19.70.0Coldoff strums: Number Yards35.90.0Vards Per Return19.11.4Vards Per Return19.128.59Straker Per Platu19.44.1Vards Per Return31.0128.59Vards Per Return10.0	Yards Lost Rushing	17	28
Average Par Atompt5.15.0Average Par Comptotion9.09.2Pasing Tocubdowns10COTAL OFFENSE YARDS938278Total offense plays6864Average Gain Per Play5.94.3umbios: Number Lost2.06.1Parallets: Number Yards5.52.5Parallets: Number Yards9.3539.8Varage Yards Per Punt39.539.8Net Yards Per Punt39.539.8Inside 20310Touchbacks00Touchbacks63.081.0Pair Catch44CKOFF-YARDS7.4114.244Average Yards Per Kickoff63.081.0Pair Catch Yards51Pair Catch Yards3.60Pair Catch Yards0.00.0Pair Catch Yards3.60Pair Catch Yards3.60Pair Catch Yards3.590.0Pair Catch Yards3.590.0Pair Catch Yards3.590.0Pair Catch Yards0.00.0Pair Catch Yards0.00.0 <trr< td="">0.0Pair Catch</trr<>	NET YARDS PASSING	72	119
Average Per Completion         9.0         9.2           Passing Touchdowns         1         0           Passing Touchdowns         1         0           Total Offense Plays         68         64           Average Gain Per Play         59         4.3           Turbis: Number Vards         5.55         2.5           Verage Gain Per Play         39.5         39.8           Average Gain Per Play         39.5         39.8           Vards Per Play         39.5         39.8           Net Yards Per Punt         39.5         39.8           Net Yards Per Punt         39.5         39.8           S0- Yards         1         0           Touchbacks         0         0           Fair Catch         4         4           QEXOF-YARDS         7-411         4244           Average Yards Per Kickoff         60         0           Touchbacks         5         1         1           Fair Catch Yards         36         0         0           Vart ettins: Number Yards-TD         10-0         0-0         0           Vart ettins: Number Yards         0         0         0           Vareage Per Retur         1	Completions-Attempts-Int	8-14-0	13-24-1
Passing Touchdowns10TOTAL OFFENSE YARDS398278TOTAL OFFENSE YARDS39864Average Gain Per Play5.94.3Total offense plays5.52.5Total offense plays6.552.5PurtS-KARDS6.2375.199Average Yards Per Punt39.539.8Nardag Vards Per Punt39.539.8Touchbacks00Touchbacks00Touchbacks00CKCOFF-VARDS74.4142.44Average Yards Per Kickoff63.061.0Net Yards Per Kickoff63.061.0Net Yards Per Kickoff360Touchbacks360Vart rutures: Number Yards-TD10-00.0Average Per Return0.00.0Average Per Return0.00.0Average Per Return0.00.0Norder Per Stor31.0128.59Touchbacks00Average Per Return0.00.0Norder Yards0.00.0Cickoff Tor10-00.0Norder Yards0.00.0Norder Yards0.00.0Cickoff Artures: Number Yards-TD0.00.0Norder Yards0.00.0Stouter0.00.0Yards Yards0.00.0Norder Yards0.00.0Norder Yards0.00.0Yards Yards0.00.0Yards	Average Per Attempt	5.1	5.0
FOTAL OFFENSE YARDS398278Total offense plays6864Average Gain Per Play594.3Umbles: Number-Lost2.06-1Penalties: Number-Yards5.552.5UVTS-YARDS6.2375.199Average Vards Per Punt39.539.8Inside 203150- Yards10Touchbacks00Part Ser Per Punt39.539.8Inside 203150- Yards10Touchbacks00Part Ser Kickoff63.061.0Ner Yards Per Kickoff63.061.0Varage Yards Per Kickoff63.061.0Ner Yards Per Kickoff63.061.0Ner Yards Per Kickoff63.00Varage Par Return10-00-0Varage Per Return10.00.0Varage Per Return19.70.0Varage Per Return19.70.0Varage Per Return10.400-0Varage Per Return0.00.0Varage Vards0.00.0Varage Vards0.00.0Varage Vards0.00.0Varage Vards0.00.0Varage Vards0.00.0Varage Vards0.00.0Varage Vards0.00.0Varage Vards0.00.0Varage Vards0.00.0Varage Vards0.00.0 <trr>Varage Vards0.0</trr>	Average Per Completion	9.0	9.2
Total offense plays6864Average Qain Per Play5.94.3Panalies: Number-Lot2.06.1Panalies: Number-Yards5.552.5PUNTS-YARDS6.2375.199Average Vards Per Punt30.538.8Net Yards Per Punt30.538.8Inside 2031Sot-Yards00Touchbacks00Fair catch4.04.0KOKDF-YARDS7.4414.244Average Yards Per Kickoff63.061.0Touchbacks51Vards Per Kickoff63.00Touchbacks51Touchbacks51Touchbacks51Touchbacks51Touchbacks0.00.0Touchbacks51Touchbacks51Touchbacks51Touchbacks6.00.0Touchbacks10.00.0Vartage Per Return0.00.0Average Per Return10.00.0Vareage Per Return0.00.0Vareage Per Retu	Passing Touchdowns	1	0
Average Gain Por Play         5.9         4.3           umbles: Number-Lost         2.0         6.1           Puntles: Number-Yards         5.55         2.5           PUTS-VARDS         6.237         5.199           Average Yards Per Punt         39.5         39.8           Inside 20         3         1           S0+ Yards Per Punt         30.5         39.8           Inside 20         3         1           S0+ Yards Per Kickoff         0         0           Fair catch         4         4           QCKOFF-YARDS         7.441         4.244           Average Yards Per Kickoff         60.0         61.0           Net Yards Per Kickoff         40         40           Vardag Per Kickoff         40         40           Vardag Per Kickoff         0.0         0.0           Vardag Per Kickoff         0.0         0.0           Vardag Per Kickoff         9.0         0.0           Vardag Per Kickoff         0.0         0.0           Vardage Per Return         10.0         0.0           Interceptions: NumberYds-TD         0.0         0.0           Vardage Per Return         19.7         0.0	TOTAL OFFENSE YARDS	398	278
Tumbles: Number-Lost2-06-1Penalites: Number-Yards5-552-5Penalites: Number-Yards5-552-5Average Yards Per Punt39.539.8Net Yards Per Punt39.539.8Inside 203150-Yards10Touchbacks00Fair catch444CKOFF-VARDS7-4414-244Average Yards Per Kickoff63.061.0Net Yards Per Kickoff63.061.0Net Yards Per Kickoff0.00.0Touchbacks51Fair catch Yards0.00.0Touchbacks51Fair Catch Yards0.00.0Unt teturs: Number-Yards-TD1-0.00.0Average Per Return0.00.0Cickoff returns: Number-Yards-TD1-0.00.0Average Per Return0.00.0Ciscoff and Setti31:0128:59Its Quarter0.00Verage Per Return0.10.0Touse Setti0.10Passesion Time31:0128:591st Quarter0.002nd Quarter0.004nd Quarter0.00Catch Pass5.53.3Touchbown Conversions5.53.3Touchbown Sonversions11Catch Pass31:011Catch Pass31:011Catch Pass5.53.2Piel dopals <t< td=""><td>Total offense plays</td><td>68</td><td>64</td></t<>	Total offense plays	68	64
Tumber Lusti206.1Penalties: Number-Yards5.552.5Verage Yards Per Punt39.539.8Net Yards Per Punt39.539.8Net Yards Per Punt39.539.8Sol-Yards1050-Yards10Touchbacks00Fair catch44 <b>CKCPF-VARDS</b> 7-4414.244Average Yards Per Kickoff63.061.0Net Yards Per Kickoff63.061.0Touchbacks51Fair Catch Ads51Chorper Vards36.00Purt returns: Number-Yards-TD1-0-00-0-0Purt returns: Number-Yards-TD0.00.0Cickoff returns: Number-Yards-TD0.00.0Cickoff returns: Number-Yards-TD0.00.0Parage Per Return0.00.0Verage Per Return10.00.0Viscellaneous Yards00Posession Time31.0128:592nd Quarter0.001st Quarter0.001st Quarter0.002nd Quarter0.112nd-Down Conversions53.3Touchbown Sonversions53.3Touchbown Sonversions53.3Touchbown Sonversions11Sacks BY: Number-Yards11Piel goals11Sacks BY: Number-Yards522Pis Conversions0.00	Average Gain Per Play	5.9	4.3
PUNTS-YARDS6:2375:199Average Yards Per Punt39.539.8Inside 203150+ Yards31Touchbacks00Fair catch44Average Yards Per Kickoff63.061.0Net Yards Per Kickoff4040Average Yards Per Kickoff4040Touchbacks51Touchbacks51Touchbacks51Touchbacks51Touchbacks51Touchbacks51Touchbacks51Touchbacks51Touchbacks51Touchbacks51Touchbacks51Touchbacks51Average Per Return0.00.0Average Per Return10-00-00Average Per Return19.70.0Intercentions: Number-Yds-TD10-00-00Counter Gatta31:0128:59Intel Quarter00.0Pasession Time31:0128:59Ind Quarter00.0Ard Cuarter00.0Ard Cuarter0.00.3Ard Cuarter0.00.3Ard Cuarter0.00.3Ard Cuarter0.00.3Ard Cuarter0.00.3Ard Cuarter0.00.3Ard Cuarter0.00.3Ard Cuarter0.00.3<	Fumbles: Number-Lost	2-0	6-1
Average Yards Per Punt         39.5         39.8           Net Yards Per Punt         39.5         39.8           Inside 20         3         1           50+ Yards         1         0           Touchbacks         0         0           Fair catch         4         4           Average Yards Per Kickoff         63.0         61.0           Net Yards Per Kickoff         63.0         61.0           Net Yards Per Kickoff         63.0         61.0           Net Yards Per Kickoff         63.0         0           Touchbacks         5         1           Fair Catch Yards         7441         4.244           Average Per Kickoff         63.0         0           Put retures: Number-Yards-TD         10-0         0.0           Put retures: Number-Yds-TD         10-0         0.0           Verage Per Return         10-0         0.0           Tureceptions: Number-Yds-TD         0.0         0.0           Fure Returns: Number-Yds-TD         0.0         0.0           Sessessin Time         31.01         28:59           Ist Quarter         08.03         06:57           2nd Quarter         08:03         06:57 <tr< td=""><td>Penalties: Number-Yards</td><td>5-55</td><td>2-5</td></tr<>	Penalties: Number-Yards	5-55	2-5
Average Yards Per Punt         39.5         39.8           Net Yards Per Punt         39.5         39.8           Inside 20         3         1           50+ Yards         1         0           Touchbacks         0         0           Fair catch         4         4 <b>QKOFF-YARDS</b> 7-441         4-244           Average Yards Per Kickoff         63.0         61.0           Net Yards Per Kickoff         63.0         0           Touchbacks         5         1           Fair Catch Yards Per Kickoff         0.0         0.0           Part retures: Number-Yards-TD         10-0         0-0-0           Punt returns: Number-Yds-TD         3-59-0         0-0-0           Verage Per Return         10-0         0-0           Verage Vards TD         0-0         0-0           Verage Per Return         10-0         0-0           Verage Per Return         10-0         0           <	PUNTS-YARDS	6-237	5-199
Net Yards Per Punt39.539.8Inside 203150+ Yards10Touchbacks00Fair catch44 <b>CKCOFF-YARDS</b> 63.061.0Net Yards Per Kickoff63.061.0Net Yards Per Kickoff360Touchbacks51Fair Catch Yards9600Pair teturns: Number-Yards-TD10-00-00Average Par Return0.00.0Pur returns: Number-Yds-TD10-00-00Average Per Return19.70.0Number-Yds-TD10-00-00Stoelleetturns: Number-Yds-TD10-00-00Stoelleetturns: Number-Yds-TD0.00Part Beturns: Number-Yds-TD0.00Stoelleetturns: Number-Yds-TD0.00Possession Time31:0128:591st Quarter08:3506:052nd Quarter03:1411:462nd Quarter03:1411:46Vardurd Por Stors5.53:3Touchbowns Oncorresions5.53:3Touchbowns Oncorresions5.53:3Touchbowns Oncorresions31:61:6Part Stors Scores-Chances5.53:3Touchbowns Oncorresions3:161:6Part Stok Sty. Number-Yards3:161:62NT Kicke5.53:3Touchbowns Oncorresions3:161:6Part Kicks5.63:3Touchbowns Oncoresions3:	Average Yards Per Punt	39.5	
Inside 203150+Yards10Touchbacks00Fair catch44ACKOFF-YARDS7-4414.244Average Yards Per Kickoff63.061.0Net Yards Per Kickoff4040Touchbacks51Fair catch Yards360Pour tertures: Number-Yards-TD1-0-00-0-0Average Per Return0.00.0Kickoff returns: Number-Yds-TD359-00-0-0Average Per Return19.70.0Noter Yds-TD1-0-00-0-0Wiscellaneous Yards00Possession Time13.1128:591st Quarter08:0306:572nd Quarter08:5506:053rd Quarter0.1411:464th Quarter0.33:12Fourth-Down Conversions02:3Fourth-Down Conversions02:3Touchdowns42Fiel goals11Past Rest, By: Number-Yards3:161-6PAT Kicks5.52:2Philt Chown Conversions0:00:0Past Rest, By: Number-Yards3:161-6Past Rest, By: Number-Yards3:16	Net Yards Per Punt		
Touchbacks         0         0           Fair catch         4         4           QCKOFF-YARDS         7-441         4-244           Average Yards Per Kickoff         63.0         61.0           Net Yards Per Kickoff         40         40           Touchbacks         5         1           Fair Catch Yards         36         0           Punt returns: Number-Yards-TD         1-0-0         0-0-0           Average Per Return         0.0         0.0           Cickoff returns: Number-Yds-TD         359-0         0-0-0           Average Per Return         0.0         0.0           Thereeptions: Number-Yds-TD         1-0-0         0-0-0           Functereptions: Number-Yds-TD         0-0-0         0           Functereptions: Number-Yds-TD         0-0-0         0           Sossession Time         31:01         28:59           1st Quarter         08:03         06:57           2nd Quarter         08:03         06:05           3rd Quarter         0:41         3:12           South-Down Conversions         411         3:12           Field gaals         1         1           Touchdowns         4         2	Inside 20		
Fair catch         4         4           KICKOFF-YARDS         7.441         4.244           Average Yards Per Kickoff         63.0         61.0           Net Yards Per Kickoff         40         40           Touchbacks         5         1           Fair Catch Yards         36         0           Put returms: Number-Yards-TD         1-0-0         0-0-0           Average Per Return         0.0         0.0           Cickoff returms: Number-Yds-TD         359-0         0-0-0           Average Per Return         19.7         0.0           Average Per Return         10-0         0-0-0           Sickoff returns: Number-Yds-TD         0-00         0           Viscellareoux Yards         0         0         0           Possession Time         31:01         28:59         1           Viscellareoux Yards         08:03         06:57         2           2nd Quarter         08:03         06:57         2           2nd Quarter         08:03         06:57         3           3rd Quarter         08:03         06:57         3           4rd Quarter         10:49         04:11         3:12           South Conversions	50+ Yards		
Fair catch         4         4           KICKOFF-YARDS         7.441         4.244           Average Yards Per Kickoff         63.0         61.0           Net Yards Per Kickoff         40         40           Touchbacks         5         1           Fair Catch Yards         36         0           Purt returms: Number-Yards-TD         1-0-0         0-0-0           Average Per Return         0.0         0.0           Cickoff returns: Number-Yds-TD         3-59-0         0-0-0           Average Per Return         19.7         0.0           Average Per Return         10-0         0-0-0           Sickoff returns: Number-Yds-TD         0-0-0         0           Wiscellaneoux Yards         0         0         0           Possession Time         31:01         28:59         0           Viscellaneoux Yards         0         0         0         0           Possession Time         31:01         28:59         0         0         0           Sid Quarter         08:03         06:57         3:3         0         0:11         1:46           Hit Quarter         08:03         06:57         3:3         0:3         0	Touchbacks	0	0
Average Yards Per Kickoff         63.0         61.0           Net Yards Per Kickoff         40         40           Touchbacks         5         1           Fair Catch Yards         36         0           Outh returns: Number-Yards-TD         10-0         0-00           Average Per Return         0.0         0.0           Average Per Return         19.7         0.0           Interceptions: Number-Yds-TD         0-00         0-00           Average Per Return         1-0-0         0-00           Interceptions: Number-Yds-TD         0-0         0           Tumble Returns: Number-Yds-TD         0-0         0           Tumble Returns: Number-Yds-TD         0-00         0           Tumble Returns: Number-Yds-TD         0.0         0           Session Time         31.01         28:59           1st Quarter         08:03         06:57           2nd Quarter         08:31         11:46           4th Quarter         10:49         04:11           Flid Quarter         0:41         3:12           Fourth-Down Conversions         4.11         3:12           Fourth-Down Conversions         0.0         3:3           Touchdowns	Fair catch	4	
Net Yards Per Kickoff         40         40           Touchbacks         5         1           Fair Catch Yards         36         0           Punt returns: Number-Yards-TD         1-0-0         0-0-0           Average Per Return         0.0         0.0           Kickoff returns: Number-Yds-TD         3-59-0         0-0-0           Average Per Return         19.7         0.0           Average Per Return         10-0         0-0-0           Interceptions: Number-Yds-TD         0-0-0         0           Umble Returns: Number-Yds-TD         0-0-0         0           Umble Returns: Number-Yds-TD         0-0-0         0           Viscellaneous Yards         0         0         0           Possession Time         31:01         28:59         151           Std Quarter         08:03         06:57         24           Vald Quarter         08:03         06:57         24           Std Quarter         0:10:49         04:11         146           Virt Down Conversions         4-11         3:12         3:12           Field goals         1         1         3:14         1           Stock Sp: Number-Yards         3:6         3:3	KICKOFF-YARDS	7-441	4-244
Net Yards Per Kickoff         40         40           Touchbacks         5         1           Fair Catch Yards         36         0           Punt returns: Number-Yards-TD         1-0-0         0-0-0           Average Per Return         0.0         0.0           Kickoff returns: Number-Yds-TD         3-59-0         0-0-0           Average Per Return         19.7         0.0           Average Per Return         10-0         0-0-0           Interceptions: Number-Yds-TD         0-0-0         0           Umble Returns: Number-Yds-TD         0-0-0         0           Umble Returns: Number-Yds-TD         0-0-0         0           Viscellaneous Yards         0         0         0           Possession Time         31:01         28:59         151           Std Quarter         08:03         06:57         24           Vald Quarter         08:03         06:57         24           Std Quarter         0:10:49         04:11         146           Virt Down Conversions         4-11         3:12         3:12           Field goals         1         1         3:14         1           Stock Sp: Number-Yards         3:6         3:3	Average Yards Per Kickoff	63.0	61.0
Touchbacks         5         1           Fair Catch Yards         36         0           Purt returns: Number-Yards-TD         1-0-0         0-00           Average Per Return         0.0         0.0           Cickoff returns: Number-Yds-TD         359-0         0-0-0           Average Per Return         19.7         0.0           netreceptions: Number-Yds-TD         0-0-0         0           Fumble Returns: Number-Yds-TD         0-0-0         0           Sossession Time         31:01         28:59           1st Quarter         08:03         06:57           2nd Quarter         08:35         06:05           3rd Quarter         03:14         11:46           4th Quarter         10:49         04:11           Phird-Down Conversions         0         23           Couchdowns         4.11         3.12           Field goals         1         3.12           Touchdowns         4.11         3.12           Field goals         1         1           Sacks By: Number-Yards         3.6         3.3           Touchdowns         4         2           Field Goals         1         1	-		
Punt returns: Number-Yards-TD         1-0-0         0-0-0           Average Per Return         0.0         0.0           Kickoff returns: Number-Yds-TD         3-59-0         0-0-0           Average Per Return         19.7         0.0           nterceptions: Number-Yds-TD         1-0-0         0-0-0           umble Returns: Number-Yds-TD         0-0-0         0-0-0           Viscellaneous Yards         0         0         0           Possession Time         31:01         28:59         0           Possession Time         03:14         11:46         0           Yad Quarter         08:03         06:57         0           2nd Quarter         03:14         11:46         0           4th Quarter         10:49         04:11         0           Find-Down Conversions         4-11         3-12         0           Fourth-Down Conversions         4-11         3-12         0	Touchbacks		
Punt returns: Number-Yards-TD         1-0-0         0-0-0           Average Per Return         0.0         0.0           Kickoff returns: Number-Yds-TD         3-59-0         0-0-0           Average Per Return         19.7         0.0           nterceptions: Number-Yds-TD         1-0-0         0-0-0           umble Returns: Number-Yds-TD         0-0-0         0-0-0           Viscellaneous Yards         0         0         0           Possession Time         31:01         28:59         0           Possession Time         03:14         11:46         0           Yad Quarter         08:03         06:57         0           2nd Quarter         03:14         11:46         0           4th Quarter         10:49         04:11         0           Find-Down Conversions         4-11         3-12         0           Fourth-Down Conversions         4-11         3-12         0	Fair Catch Yards	36	0
Average Per Returm         0.0         0.0           Kickoff returms: Number-Yds-TD         3-59-0         0-0-0           Average Per Returm         19.7         0.0           nterceptions: Number-Yds-TD         1-0-0         0-0-0           Fumble Returms: Number-Yds-TD         0-0-0         0           Stockoff returns: Number-Yds-TD         0-0-0         0           Fumble Returns: Number-Yds-TD         0-0-0         0           Stockoff returns: Number-Yds-TD         0-0         0           Stockoff returns: Number-Yds         0-0         0           Stockoff returns: Number-Yds         3-12         0           Stockoff returns: Number-Yards         3-16         1           Stockoff returns: Number-Yards         3-16         1           Stockoff returns: Number-Yards         3-16         1 </td <td>Punt returns: Number-Yards-TD</td> <td></td> <td></td>	Punt returns: Number-Yards-TD		
Kickoff returns: Number-Yds-TD         3-59-0         0-0-0           Average Per Return         19.7         0.0           nterceptions: Number-Yds-TD         0-0-0         0-0-0           Fumble Returns: Number-Yds-TD         0-0-0         0           Fumble Returns: Number-Yds-TD         0-0-0         0           Fumble Returns: Number-Yds-TD         0-0-0         0           Fumble Returns: Number-Yds-TD         0         0           Viscellaneous Yards         0         0           Possession Time         31:01         28:59           1st Quarter         08:03         06:05           3rd Quarter         03:14         11:46           4th Quarter         10:49         04:11           Fuid-Down Conversions         4-11         3-12           Fuid-Down Conversions         4-11         3-12           Fuid-Down Scores-Chances         5-5         3-3           Touchdowns         4         2           Field goals         1         1           Average Parter         5-5         2-2           Pts Conversions         5-5         2-2           Pts Conversions         5-5         2-2           Pts Conversions         0-0 <td></td> <td></td> <td></td>			
Average Per Return         19.7         0.0           nterceptions: Number-Yds-TD         1-0-0         0-0-0           Fumble Returns: Number-Yds-TD         0.0         0           Wiscellaneous Yards         0         0           Possession Time         31:01         28:59           1st Quarter         08:03         06:57           2nd Quarter         08:55         06:05           3rd Quarter         03:14         11:46           4th Quarter         10:49         04:11           Flord Down Conversions         4-11         3-12           Fourth-Down Conversions         0-0         2-3           Red-Zone Scores-Chances         5-5         3-3           Touchdowns         4         2           Field goals         1         1           PAT Kicks         5-5         2-2           2Pts Conversions         0-0         0-0           Field Goals         1-1         1-1	Kickoff returns: Number-Yds-TD		
Fumble Returns: Number-Yds-TD         0-0-0         0-0-0           Viscellaneous Yards         0         0         0           Possession Time         31:01         28:59           1st Quarter         08:03         06:57           2nd Quarter         08:55         06:05           3rd Quarter         03:14         11:46           4th Quarter         10:49         04:11           50 conversions         4-11         3-12           Fourth-Down Conversions         0-0         2-3           Fourth-Down Conversions         0-0         2-3           Fourth-Down Conversions         0-1         1           Fourth-Down Conversions         1         1           Fourth-Down Conversions         5-5         3-3           Touchdowns         4         2           Field goals         1         1           Sacks By: Number-Yards         3-16         1-6           PAT Kicks         5-5         2-2           Pts Conversions         0-0         0-0           Field Goals         1-1         1-1	Average Per Return		
Fumble Returns: Number-Yds-TD         0-0-0         0-0-0           Viscellaneous Yards         0         0         0           Possession Time         31:01         28:59           1st Quarter         08:03         06:57           2nd Quarter         08:55         06:05           3rd Quarter         03:14         11:46           4th Quarter         10:49         04:11           50 conversions         4-11         3-12           Fourth-Down Conversions         0-0         2-3           Fourth-Down Conversions         0-0         2-3           Fourth-Down Conversions         0-1         1           Fourth-Down Conversions         1         1           Fourth-Down Conversions         5-5         3-3           Touchdowns         4         2           Field goals         1         1           Sacks By: Number-Yards         3-16         1-6           PAT Kicks         5-5         2-2           Pts Conversions         0-0         0-0           Field Goals         1-1         1-1	Interceptions: Number-Yds-TD	1-0-0	0-0-0
Niscellaneous Yards         0         0           Possession Time         31:01         28:59           1st Quarter         08:03         06:57           2nd Quarter         08:55         06:05           3rd Quarter         03:14         11:46           4th Quarter         10:49         04:11           4th Quarter         0-0         2-3           Fourth-Down Conversions         4-11         3-12           Fourth-Down Conversions         0-0         2-3           Red-Zone Scores-Chances         5-5         3-3           Touchdowns         4         2           Field goals         1         1           Sacks By: Number-Yards         3-16         1-6           PAT Kicks         5-5         2-2           Pts Conversions         0-0         0-0           Field Goals         1-1         1-1	•		
Possession Time         31:01         28:59           1st Quarter         08:03         06:57           2nd Quarter         08:55         06:05           3rd Quarter         03:14         11:46           4th Quarter         10:49         04:11           4th Quarter         0-0         2-3           Fourth-Down Conversions         1         1           Fourth-Down Conversions         3-16         1           Fourth-Down Conversions         3-16         1-6           Sacks By: Number-Yards         5-5         2-2           Part Kicks         5-5         2-2           Part Kicks         0-0         0-0           Field Goals         1-1         1-1			
1st Quarter       08:03       06:57         2nd Quarter       08:55       06:05         3rd Quarter       03:14       11:46         4th Quarter       10:49       04:11         Fourth-Down Conversions       4-11       3-12         Fourth-Down Conversions       0-0       2-3         Fourth-Down Conversions       0-0       2-3         Fourth-Down Conversions       5-5       3-3         Touchdowns       4       2         Field goals       1       1         Sacks By: Number-Yards       3-16       1-6         PAT Kicks       5-5       2-2         Pield Goals       1-1       1-1	Possession Time	31:01	
2nd Quarter       08:55       06:05         3rd Quarter       03:14       11:46         4th Quarter       10:49       04:11         Third-Down Conversions       4-11       3-12         Fourth-Down Conversions       0-0       2-3         Fourth-Down Conversions       0-0       2-3         Fourth-Down Conversions       5-5       3-3         Touchdowns       4       2         Field goals       1       1         Sacks By: Number-Yards       3-16       1-6         PAT Kicks       5-5       2-2         Pield Goals       1-1       1-1			
3rd Quarter       03:14       11:46         4th Quarter       10:49       04:11         Third-Down Conversions       4-11       3-12         Fourth-Down Conversions       0-0       2-3         Fourth-Down Conversions       5-5       3-3         Touchdowns       4       2         Field goals       1       1         Sacks By: Number-Yards       3-16       1-6         PAT Kicks       5-5       2-2         Eield Goals       1-1       1-1			
4th Quarter     10:49     04:11       Third-Down Conversions     4-11     3-12       Fourth-Down Conversions     0-0     2-3       Red-Zone Scores-Chances     5-5     3-3       Touchdowns     4     2       Field goals     1     1       Sacks By: Number-Yards     3-16     1-6       PAT Kicks     5-5     2-2       Efeld Goals     1-1     1-1			
Third-Down Conversions4-113-12Fourth-Down Conversions0-02-3Red-Zone Scores-Chances5-53-3Touchdowns42Field goals11Sacks By: Number-Yards3-161-6PAT Kicks5-52-2EPts Conversions0-00-0Field Goals1-11-1			
Fourth-Down Conversions0-02-3Red-Zone Scores-Chances5-53-3Touchdowns42Field goals11Sacks By: Number-Yards3-161-6PAT Kicks5-52-22Pts Conversions0-00-0Field Goals1-11-1			
Red-Zone Scores-Chances5-53-3Touchdowns42Field goals11Sacks By: Number-Yards3-161-6PAT Kicks5-52-2Pets Conversions0-00-0Field Goals1-11-1			
Touchdowns42Field goals11Sacks By: Number-Yards3-161-6PAT Kicks5-52-2Pts Conversions0-00-0Field Goals1-11-1	Red-Zone Scores-Chances		
Field goals11Sacks By: Number-Yards3-161-6PAT Kicks5-52-22Pts Conversions0-00-0Field Goals1-11-1			
Sacks By: Number-Yards         3-16         1-6           PAT Kicks         5-5         2-2           Pat S Conversions         0-0         0-0           Field Goals         1-1         1-1			
PAT Kicks         5-5         2-2           2Pts Conversions         0-0         0-0           Field Goals         1-1         1-1	-		
2Pts Conversions         0-0         0-0           Field Goals         1-1         1-1			
Field Goals 1-1 1-1			
	Points off Turnover	3	0





## FULL GAME TEXAS ST.

# Name	Solo	Ast	Total	Sacks-Yds	TFL-Yds	FF	FR-Yds	Int-Yds	BrUp	Blks	QBH
22 Kalil Alexander	2	5	7	0.5-3	0.5-3	0	0-0	0-0	0	0	0
2 Max Harris	2	4	6	0.0-0	0.0-0	1	0-0	0-0	0	0	0
5 Darius Jackson	3	2	5	0.0-0	1.0-3	0	0-0	0-0	0	0	0
32 Ryan Nolan	2	3	5	0.0-0	0.5-2	0	0-0	0-0	0	0	0
25 James Neal	2	3	5	0.0-0	0.0-0	0	0-0	0-0	0	0	0
24 Trez Moore	3	0	3	0.0-0	0.0-0	0	0-0	1-0	0	0	0
0 Brice Bass	2	1	3	1.0-9	1.0-9	1	0-0	0-0	0	0	1
7 Chris Mills	2	1	3	0.0-0	0.5-1	0	0-0	0-0	0	0	0
19 Kaleb Culp	1	2	3	0.0-0	0.0-0	0	0-0	0-0	0	0	0
13 Mannie Nunnery	1	2	3	0.0-0	1.0-2	0	0-0	0-0	0	0	0
6 Jo'Laison Landry	1	2	3	0.0-0	0.0-0	0	0-0	0-0	0	0	0
3 Terry Webb	0	3	3	0.5-2	1.0-3	0	0-0	0-0	0	0	0
42 Tymere Jackson	2	0	2	0.0-0	1.0-2	0	0-0	0-0	0	0	0
14 Kenny Haynes	1	1	2	0.0-0	0.5-1	1	0-0	0-0	0	0	0
17 Dominique Ratcliff	1	1	2	1.0-2	1.0-2	0	0-0	0-0	0	0	1
8 Tavian Coleman	1	1	2	0.0-0	0.0-0	0	0-0	0-0	0	0	0
12 Tory Spears	0	2	2	0.0-0	0.0-0	0	0-0	0-0	0	0	0
20 Justin Harris	0	2	2	0.0-0	0.0-0	0	0-0	0-0	0	0	0
23 Amarion Atwood	1	0	1	0.0-0	0.0-0	0	0-0	0-0	0	0	0
92 Alex Merritt	0	1	1	0.0-0	0.0-0	0	0-0	0-0	0	0	0
1 Joshua Eaton	0	1	1	0.0-0	0.0-0	0	0-0	0-0	0	0	0
29 Treylin Payne	0	1	1	0.0-0	0.0-0	0	0-0	0-0	0	0	0
26 Michael Boudoin III	0	1	1	0.0-0	0.0-0	0	0-0	0-0	0	0	0
55 Nathan Huerta	0	1	1	0.0-0	0.0-0	0	0-0	0-0	0	0	0
31 Kameron Pearson	0	0	0	0.0-0	0.0-0	0	0-0	0-0	1	0	0
10 Jordan Polk	0	0	0	0.0-0	0.0-0	0	1-0	0-0	0	0	0
Т	otals 27	40	67	3.0-16	8.0-28	3	1-0	1-0	1	0	2

## ULM

# Name		Solo	Ast	Total	Sacks-Yds	TFL-Yds	FF	FR-Yds	Int-Yds	BrUp	Blks	QBH
4 Travor Randle		5	10	15	0.0-0	1.5-2	0	0-0	0-0	1	0	1
12 Wydett Williams	Jr.	6	4	10	0.0-0	1.5-2	0	0-0	0-0	1	0	0
35 Carl Glass Jr.		2	8	10	0.0-0	0.0-0	0	0-0	0-0	0	0	0
2 Korian Wilson		4	2	6	0.0-0	0.0-0	1	0-0	0-0	0	0	0
97 Earl Barquet Jr.		1	5	6	0.0-0	0.5-1	0	0-0	0-0	0	0	0
98 Jaden Hamlin		2	2	4	0.0-0	0.0-0	0	0-0	0-0	0	0	0
28 Davin Anderson		1	3	4	0.0-0	1.0-3	0	0-0	0-0	0	0	0
6 Tyrese Hopkins		1	3	4	0.0-0	0.0-0	0	0-0	0-0	0	0	1
8 Carl Fauntroy		0	4	4	0.0-0	0.0-0	0	0-0	0-0	1	0	0
13 David Godsey Jr		1	2	3	0.0-0	0.0-0	1	0-0	0-0	0	0	0
18 Kevontay Wells		1	2	3	0.0-0	1.0-1	0	0-0	0-0	0	0	0
21 Lynard Harris		1	2	3	0.0-0	1.0-1	0	0-0	0-0	0	0	0
0 Tristan Shorter		0	3	3	0.0-0	0.0-0	0	0-0	0-0	1	0	0
5 Billy Pullen		1	1	2	0.0-0	0.0-0	0	0-0	0-0	0	0	1
16 Seidrion Langsto	n	0	2	2	0.0-0	0.5-1	0	0-0	0-0	0	0	0
9 Andre Mack		1	0	1	0.0-0	0.0-0	0	0-0	0-0	0	0	0
14 Jaylan Ware		1	0	1	1.0-6	1.0-6	0	0-0	0-0	0	0	0
91 Amarion Ware		0	1	1	0.0-0	0.0-0	0	0-0	0-0	0	0	0
7 Daniel Knudsen		0	1	1	0.0-0	0.0-0	0	0-0	0-0	0	0	0
1 Car'lin Vigers		0	1	1	0.0-0	0.0-0	0	0-0	0-0	0	0	0
	Totals	28	56	84	1.0-6	8.0-17	2	0-0	0-0	4	0	3





## TEVACOT

TEXAS	ST.		ULM		
Pos	##	OFFENSE	Pos	##	OFFENSE
WR	0	Williams, Jaden	WR	0	Griffin, Tyler
WR	10	Hobert, Joey	QB	10	Armenta, Aidan
WR	2	Wilson, Kole	RB	22	Hardy, Ahmad
RB	21	Mahdi, Ismail	WR	3	Wells, Davon
QB	3	McCloud, Jordan	WR	5	Cole, Artis
OL	64	Strawn, Dorion	OL	50	Miller, Carter
OL	71	Harkey, Alex	OG	56	Mickle, Jay
OG	74	Lockette, Tellek	OL	58	Fisher, Elijah
OL	76	Jones, Nash	OL	60	Carson, Sam
OL	77	Todd, Chayse	OL	65	Smith, Devon
TE	9	Fox, Konner	TE	80	Sullivan Jr., Nate
Pos	##	DEFENSE	Pos	##	DEFENSE
DE	0	Bass, Brice	CB	1	Vigers, Car'lin
CB	1	Eaton, Joshua	DB	12	Williams Jr., Wydett
DB	10	Polk, Jordan	CB	13	Godsey Jr, David
LB	13	Nunnery, Mannie	DL	14	Ware, Jaylan
LB	14	Haynes, Kenny	DL	18	Wells, Kevontay
LB	2	Harris, Max	LB	35	Glass Jr., Carl
DL	22	Alexander, Kalil	LB	4	Randle, Travor
DT	3	Webb, Terry	DL	41	Howell, Dylan
S	32	Nolan, Ryan	DE	5	Pullen, Billy
CB	7	Mills, Chris	LB	6	Hopkins, Tyrese
DT	8	Coleman, Tavian	DB	8	Fauntroy, Carl

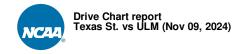
#### Texas St.

11-Sparks, Beau, 12-Spears, Tory, 17-Ratcliff, Dominique, 18-Mourning, Jr., Derick, 18-Donley, Drew, 19-Culp, Kaleb, 20-Harris, Justin, 21-Grogan, Canden, 22-Burgess Jr., Torrance, 23-Atwood, Amarion, 24-Moore, Trez, 25-Neal, James, 26-Boudoin III, Michael, 29-Payne, Treylin, 31-Pearson, Kameron, 36-Shipley, Mason, 37-Franke, Brendan, 38-Nunez, David, 40-Rau, Lars, 40-Lathan, JeCareon, 42-Jackson, Tymere, 45-Oehrlein, John, 5-Jackson, Darius, 55-Obigbo, Jimeto, 55-Huerta, Nathan, 6-Landry, Jo'Laison, 65-Obigbo, Emeka, 68-Burns, Sully, 7-Pare, Lincoln, 8-Jackson, Brad, 86-Lyons, Titus, 88-Hankins, Deion, 9-Coleman, Caleb, 92-Merritt, Alex

#### ULM

0-Shorter, Tristan, 1-McGruder, Amir, 16-Langston, Seidrion, 17-Herring, Hunter, 2-Wilson, Korian, 2-Godfrey, Jake, 20-Ester, Jyren, 21-Harris, Lynard, 23-Norman, Charles, 26-Galloway, Bennett, 28-Anderson, Davin, 33-Wells, Andrew, 38-Gray, Markeegan, 4-Jones, James, 47-Ryan, Makenzie, 48-Wilson, Nolan, 53-Calender, Jaeden, 6-Campbell VI, Wesley, 7-Knudsen, Daniel, 75-McBroom, Que, 77-Steele, Reese, 82-Stovall, Si, 85-Green, Rylan, 88-Nixon, Julian, 9-Mack, Andre, 91-Ware, Amarion, 97-Barquet Jr., Earl, 98-Hamlin, Jaden, 99-Larson, Max





### TEXAS ST.

			Drive Sta	rted		Drive I	Ended	Consumed		
Team	Qtr	Spot	Time	Obtained	Spot	Time	How lost	PI - Yds	TOP	
TXS	1st	TXS25	14:55	Kickoff	TXS35	12:45	Punt	5 - 10	02:10	
TXS		TXS24	11:22	Punt	ULM00	07:25	<b>*TOUCHDOWN</b>	9 - 76	03:57	
TXS		TXS37	05:32	Punt	TXS44	03:49	Punt	3 - 7	01:43	
TXS		ULM41	02:03	Punt	ULM00	01:55	<b>*TOUCHDOWN</b>	1 - 41	00:08	
TXS	2nd	ULM33	15:00	Downs	ULM00	12:04	<b>*TOUCHDOWN</b>	6 - 33	02:56	
TXS		TXS38	09:10	Fumble	TXS35	07:03	Punt	33	02:07	
TXS		TXS17	04:04	Punt	ULM00	00:12	<b>*TOUCHDOWN</b>	14 - 83	03:52	
TXS	3rd	TXS25	07:44	Kickoff	TXS20	06:27	Punt	45	01:17	
TXS		TXS25	02:32	Kickoff	TXS46	00:45	Punt	4 - 21	01:47	
TXS	4th	TXS35	14:17	Punt	ULM48	12:01	Punt	4 - 17	02:16	
TXS		ULM33	11:55	Interception	ULM15	08:28	*FIELD GOAL	6 - 18	03:27	
TXS		TXS25	06:01	Kickoff	ULM00	00:56	<b>*TOUCHDOWN</b>	10 - 75	05:05	

Texas St.	Q1	Q2	Q3	Q4	H1	H2	Total
Time of possession	08:03	08:55	03:14	10:49	16:58	14:03	31:01
3rd down conversions	1-3	2-3	0-2	1-3	3-6	1-5	4-11
Average field position	TXS36	TXS41	TXS25	TXS42	TXS38	TXS35	TXS37
4th down conversions	0-0	0-0	0-0	0-0	0-0	0-0	0-0

#### ULM

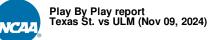
			Drive Start	ed			Dri	Consumed			
Team	Qtr	Spot	Time	Obtained	l '	Spot	Time		How lost	PI - Yds	TOP
ULM	1st	ULM33	12:45	Punt		ULM38	11:22		Punt	3 - 5	01:23
ULM		ULM25	07:25	Kickoff		ULM25	05:32		Punt	3 - 0	01:53
ULM		ULM01	03:49	Punt		ULM01	02:03		Punt	3 - 0	01:46
ULM		ULM25	01:55	Kickoff		ULM33	00:00		Downs	4 - 8	01:55
ULM	2nd	ULM25	12:04	Kickoff		TXS38	09:10		Fumble	5 - 37	02:54
ULM		ULM30	07:03	Punt		ULM43	04:04		Punt	6 - 13	02:59
ULM		ULM25	00:12	Kickoff		ULM29	00:00		End of half	1 - 4	00:12
ULM	3rd	ULM25	15:00	Kickoff		TXS00	07:48	*]	FOUCHDOWN	13 - 75	07:12
ULM		ULM37	06:27	Punt		TXS00	02:38	*]	FOUCHDOWN	9 - 63	03:49
ULM		ULM19	00:45	Punt		ULM22	14:17		Punt	3 - 3	01:28
ULM	4th	ULM11	12:01	Punt		ULM11	11:55	Interception		1 - 0	00:06
ULM		ULM25	08:28	Kickoff		TXS13	06:02	*FIELD GOAL		8 - 62	02:26
ULM		ULM25	00:56	Kickoff		TXS42	00:00		End of half	6 - 33	00:56
ULM				Q1	Q2	C	23	Q4	H1	H2	Total
Time of pos	ssession		0	6:57	06:05	11	:46	04:11	13:02	15:57	28:59
3rd down c	onversions			0-4	1-2	2	-4	0-2	1-6	2-6	3-12
Average fie	eld position		UL	.M21	ULM27	UL	M27	ULM20	ULM23	ULM24	ULM24
4th down conversions			0-1	0-0	1	-1	1-1	0-1	2-2	2-3	





			Drive Sta	rted		Drive E	Ended	Consu	med
Team	Qtr	Spot	Time	Obtained	Spot	Time	How lost	PI - Yds	TOP
TXS	1st	TXS25	14:55	Kickoff	TXS35	12:45	Punt	5 - 10	02:10
ULM		ULM33	12:45	Punt	ULM38	11:22	Punt	3 - 5	01:23
TXS		TXS24	11:22	Punt	ULM00	07:25	<b>*TOUCHDOWN</b>	9 - 76	03:57
ULM		ULM25	07:25	Kickoff	ULM25	05:32	Punt	3 - 0	01:53
TXS		TXS37	05:32	Punt	TXS44	03:49	Punt	3 - 7	01:43
ULM		ULM01	03:49	Punt	ULM01	02:03	Punt	3 - 0	01:46
TXS		ULM41	02:03	Punt	ULM00	01:55	<b>*TOUCHDOWN</b>	1 - 41	00:08
ULM		ULM25	01:55	Kickoff	ULM33	00:00	Downs	4 - 8	01:55
TXS	2nd	ULM33	15:00	Downs	ULM00	12:04	<b>*TOUCHDOWN</b>	6 - 33	02:56
ULM		ULM25	12:04	Kickoff	TXS38	09:10	Fumble	5 - 37	02:54
TXS		TXS38	09:10	Fumble	TXS35	07:03	Punt	33	02:07
ULM		ULM30	07:03	Punt	ULM43	04:04	Punt	6 - 13	02:59
TXS		TXS17	04:04	Punt	ULM00	00:12	<b>*TOUCHDOWN</b>	14 - 83	03:52
ULM		ULM25	00:12	Kickoff	ULM29	00:00	End of half	1 - 4	00:12
ULM	3rd	ULM25	15:00	Kickoff	TXS00	07:48	<b>*TOUCHDOWN</b>	13 - 75	07:12
TXS		TXS25	07:44	Kickoff	TXS20	06:27	Punt	45	01:17
ULM		ULM37	06:27	Punt	TXS00	02:38	<b>*TOUCHDOWN</b>	9 - 63	03:49
TXS		TXS25	02:32	Kickoff	TXS46	00:45	Punt	4 - 21	01:47
ULM		ULM19	00:45	Punt	ULM22	14:17	Punt	3 - 3	01:28
TXS	4th	TXS35	14:17	Punt	ULM48	12:01	Punt	4 - 17	02:16
ULM		ULM11	12:01	Punt	ULM11	11:55	Interception	1 - 0	00:06
TXS		ULM33	11:55	Interception	ULM15	08:28	*FIELD GOAL	6 - 18	03:27
ULM		ULM25	08:28	Kickoff	TXS13	06:02	*FIELD GOAL	8 - 62	02:26
TXS		TXS25	06:01	Kickoff	ULM00	00:56	<b>*TOUCHDOWN</b>	10 - 75	05:05
ULM		ULM25	00:56	Kickoff	TXS42	00:00	End of half	6 - 33	00:56





R1

### 1st Quarter

ULM wins toss and defers; TXS will receive; ULM will defend South end-zone.

(15:00) #99 M.Larson kickoff 58 yards to the TXS07 #21 I.Mahdi return 18 yards to the TXS25 (#9 A.Mack).

## Texas St. drive starts at 14:55

- (14:55) No Huddle-Shotgun #21 I.Mahdi rush middle for 3 yards gain to the TXS28 (#35 C.Glass Jr.; #8 C.Fauntroy) 1-10 TXS25
- 2-7 TXS28 (14:28) No Huddle-Shotgun #21 I.Mahdi rush middle for 7 yards gain to the TXS35, out of bounds at TXS35, 1ST DOWN. 1-10 TXS35 (14:14) No Huddle-Shotgun #21 I.Mahdi rush middle for 0 yards to the TXS35 (#4 T.Randle).
- 2-10 TXS35 (13:43) No Huddle-Shotgun #3 J.McCloud pass incomplete short right to #10 J.Hobert thrown to TXS35 QB hurried by #5 B.Pullen.
- 3-10 TXS35 (13:39) No Huddle-Shotgun #3 J.McCloud pass complete short right to #10 J.Hobert caught at TXS33, for 0 yards to the TXS35 (#28 D.Anderson; #6 T.Hopkins).
- 4-10 TXS35 (12:56) #40 L.Rau punt 32 yards to the ULM33.

#### 5 plays, 10 yards, 02:10

#### ULM drive starts at 12:45

- 1-10 ULM33 (12:43) No Huddle-Shotgun #22 A.Hardy rush middle for 5 yards gain to the ULM38 (#19 K.Culp; #2 M.Harris).
- ULM38 (12:14) No Huddle-Shotgun #22 A.Hardy rush right for 0 yards to the ULM38 (#13 M.Nunnery; #0 B.Bass). 2-5
- ULM38 (11:32) No Huddle-Shotgun #10 A.Armenta pass incomplete short middle to #0 T.Griffin thrown to ULM45. 3 - 5
- ULM38 (11:29) #47 M.Ryan punt 38 yards to the TXS24 fair catch by #10 J.Hobert at TXS24. 4-5

#### 3 plays, 5 yards, 01:23

#### Texas St. drive starts at 11:22

Texa	5 SI. UIII		
		(11:22) Timeout.	
1-10	TXS24	(11:22) No Huddle-Shotgun #22 T.Burgess Jr. rush middle for 2 yards loss to the TXS22 (#4 T.Randle; #16 S.Langston).	
2-12	TXS22	(10:50) No Huddle-Shotgun #22 T.Burgess Jr. rush middle for 9 yards gain to the TXS31 (#12 W.Williams Jr.), out of	
		bounds.	
3-3	TXS31	(10:23) No Huddle-Shotgun #8 B.Jackson rush middle for 4 yards gain to the TXS35 (#98 J.Hamlin), 1ST DOWN.	R2
1-10	TXS35	(10:07) No Huddle-Shotgun #22 T.Burgess Jr. rush middle for 0 yards to the TXS35 (#28 D.Anderson; #4 T.Randle).	
2-10	TXS35	(09:37) No Huddle-Shotgun #21 I.Mahdi rush middle for 10 yards gain (5) to the TXS45 (#1 C.Vigers), out of bounds	
		PENALTY TXS Holding (#9 C.Coleman) 10 yards from TXS40 to TXS30.	
2-15	TXS30	(09:19) No Huddle-Shotgun #21 I.Mahdi rush middle for 17 yards gain to the TXS47 (#4 T.Randle), 1ST DOWN.	R3
1-10	TXS47	(08:43) No Huddle-Shotgun #88 D.Hankins rush middle for 3 yards gain to the TXS50 (#91 A.Ware; #4 T.Randle).	
2-7	TXS50	(08:18) No Huddle-Shotgun #88 D.Hankins rush middle for 47 yards gain to the ULM03 (#0 T.Shorter; #13 D.Godsey Jr),	R4
		1ST DOWN.	
1-G	ULM03	(07:31) Shotgun #88 D.Hankins rush middle for 3 yards gain to the ULM00 TOUCHDOWN, clock 07:25.	
	ULM03	#36 M.Shipley kick attempt good (H: #38 D.Nunez, LS: #45 J.Oehrlein).	

#### Texas St. 7, ULM 0. 9 plays, 76 yards, 03:57

(07:25) Timeout.

(07:25) #37 B.Franke kickoff 53 yards to the ULM12 fair catch by #2 J.Godfrey at ULM12.

#### ULM drive starts at 07:25

- 1-10 ULM25 (07:25) No Huddle-Shotgun #22 A.Hardy rush left for 2 yards gain to the ULM27 (#12 T.Spears; #13 M.Nunnery). 2-8 ULM27 (06:48) No Huddle-Shotgun #10 A.Armenta rush middle for 0 yards to the ULM27 fumbled by #10 A.Armenta at ULM25 forced by #14 K.Haynes recovered by ULM #65 D.Smith at ULM27, End Of Play (05:50) No Huddle-Shotgun #10 A.Armenta pass complete short middle to #88 J.Nixon caught at ULM25, for 2 yards loss to 3-8 ULM27 the ULM25 (#13 M.Nunnery) PENALTY ULM Holding declined. 4-10 ULM25 (05:39) #47 M.Ryan punt 38 yards to the TXS37 fair catch by #10 J.Hobert at TXS37. 3 plays, 0 yards, 01:53 Texas St. drive starts at 05:32 (05:32) Timeout. 1-10 TXS37 (05:32) No Huddle-Shotgun #8 B.Jackson rush middle for 4 yards gain to the TXS41 (#18 K.Wells; #35 C.Glass Jr.). TXS41 (05:11) No Huddle-Shotgun #88 D.Hankins rush middle for 2 yards gain to the TXS43 (#4 T.Randle) 2-6 3-4 TXS43 (04:34) No Huddle-Shotgun #8 B.Jackson rush middle for 1 yard gain to the TXS44 (#18 K.Wells; #0 T.Shorter). TXS44 (04:00) #40 L.Rau punt 55 yards to the ULM01. 4-3 3 plays, 7 yards, 01:43 ULM drive starts at 03:49 1-10 ULM01 (03:48) No Huddle-Shotgun #4 J.Jones rush middle for 0 yards to the ULM01 (#22 K.Alexander). 2-10 ULM01 (03:12) No Huddle-Shotgun #22 A.Hardy rush middle for 0 yards to the ULM01 (#19 K.Culp). 02:42) Timeout by TXS. PENALTY ULM False Start (#80 N.Sullivan Jr.). NO PLAY. 3-10 ULM01 3-10 ULM01 (02:42) No Huddle-Shotgun #22 A.Hardy rush middle for 0 yards to the ULM01 (#32 R.Nolan; #2 M.Harris). 4-10 ULM01 (02:10) #47 M.Ryan punt 40 yards to the ULM41 fair catch by #10 J.Hobert at ULM41. 3 plays, 0 yards, 01:46 Texas St. drive starts at 02:03 1-10 ULM41 (02:03) No Huddle-Shotgun #3 J.McCloud pass complete short left to #2 K.Wilson caught at ULM27, for 41 yards to the P5 ULM00 TOUCHDOWN, clock 01:55, 1ST DOWN. #36 M.Shipley kick attempt good (H: #38 D.Nunez, LS: #45 J.Oehrlein) ULM03 Texas St. 14, ULM 0. 1 plays, 41 yards, 00:08 (01:55) #37 B.Franke kickoff 63 yards to the ULM02 fair catch by #3 D.Wells at ULM02. ULM drive starts at 01:55 1-10 ULM25 (01:54) No Huddle-Shotgun #10 A.Armenta sacked for loss of 2 yards to the ULM23 (#17 D.Ratcliff).
- (01:18) No Huddle-Shotgun #22 A.Hardy rush left for 5 yards gain to the ULM28 (#92 A.Merritt; #5 D.Jackson). 2-12 ULM23
- 3-7 ULM28 (00:43) No Huddle-Shotgun #10 A.Armenta pass complete short right to #2 J.Godfrey caught at ULM32, for 4 yards to the ULM32, End Of Play.
- 4-3 ULM32 (00:00) No Huddle-Shotgun #17 H.Herring rush middle for 1 yard gain to the ULM33 (#22 K.Alexander), TURNOVER ON DOWNS.

POWERED BY genius sports



## 4 plays, 8 yards, 01:55

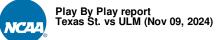
	Time 1st Downs						Conve	ersions			
Summary	Score	Poss	R	Р	Х	Т	3rd	4td	Rushing	Passing	Penalties
Texas St.	14	08:03	4	1	0	5	1-3	0-0	15-103	2-3-0-41	1-10
ULM	0	06:57	0	0	0	0	0-4	0-1	10-11	2-3-0-2	1-0





FIRST QUARTER									TXS				ULN	1	
Score									14				0		
FIRST DOWNS									5				0		
RUSHES-YARDS (NET	Г)								15-103				10-1	1	
PASSING YDS (NET)									41				2		
Passes Cmp-Att-Int									2-3-0				2-3-	)	
TOTAL OFFENSE PLA	AYS-YAF	RDS							18-144				13-1	3	
Fumble Returns-Yards									0-0				0-0		
Punt Returns-Yards									0-0				0-0		
Kickoff Returns-Yards									1-18				0-0		
Interception Returns-Ya	ards								0-0				0-0		
Punts (Number-Avg)									2-43.5				3-38.	7	
Fumbles-Lost									0-0				2-0		
Penalties-Yards									1-10				1-0		
Possession Time									08:03				06:5	7	
Third-Down Conversion	IS								1 of 3				0 of	4	
Fourth-Down Conversio	ons								0 of 0				0 of	1	
Red-Zone Scores-Char	ices								1-1				0-0		
	т	EXAS	S ST.							UL	м				
Rushing	No.	Gain	Loss	Net	TD	Lg	Avg	Rushing	No.	Gain	Loss	Net	TD	Lg	Α
Deion Hankins	4	55	0	55	1	47	13.8	Ahmad Hardy	6	12	0	12	0	5	2
Ismail Mahdi	5	32	0	32	0	17	6.4	Hunter Herring	1	1	0	1	0	1	
Brad Jackson	3	9	0	9	0	4	3.0	James Jones	1	0	0	0	0	0	(
Torrance Burgess Jr.	3	9	2	7	0	9	2.3	Devon Smith	0	0	0	0	0	0	(
Passing	C-A-I	Y	′ds 1	D	Long		Sack	Passing	C-A-I	١	(ds 1	D	Lon	g	Sac
Jordan McCloud	2-3-0	4	41	1	41		0	Aidan Armenta	2-3-0		2	0	4		1
Receiving	TAR	No.	Yards	YA	СТ	D	Long	Receiving	TAR	No.	Yards	Y	AC	TD	Lo
Kole Wilson	1	1	41	27	7 1		41	Jake Godfrey	1	1	4	(	)	0	4
Joey Hobert	2	1	0	2	C	)	0	Julian Nixon	1	1	-2	(	C	0	0
•								Tyler Griffin	1	0	0	(	C	0	C
Punting	No.	Yds	Avg	Lon	a li	n20	ТВ	Punting	No.	Yds	Avg	Loi	na	In20	-
Lars Rau	2	87	43.5	55	0	1	0	Makenzie Ryan	3	116	38.7	4(	•	0	
Punt Returns	No.		Yards		D		ong	Punt Returns	No.		Yards		TD		.ong
Kick Returns	No.		Yards		ΓD		ong	Kick Returns	No.		Yards		TD		.ong
Ismail Mahdi	1		18		0		18								
Tackles	UA-A	1	Total	S	Sacks		TFL	Tackles	UA-/	4	Total		Sacks	;	TF
Mannie Nunnery	1-2		3		0.0		1.0	Travor Randle	3-3		6		0.0		0.
Kaleb Culp	1-1		2		0.0		0.0	Carl Glass Jr.	0-2		2		0.0		0.
Kalil Alexander	2-0		2		0.0		0.0	Davin Anderson	0-2		2		0.0		0.
Max Harris	0-2		2		0.0		0.0	Kevontay Wells	0-2		2		0.0		0.
Qtr Time Scoring P			-								-				۷.
1st 07:25 TXS - #88		ns 3 vd	rush (#2	6 M Shi	inlev kir	ck) (	9-76 03.57								7
			•			,		kick), 1-41, 00:08							14



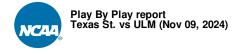


		2nd Quarter	
		e starts at 15:00	
		PENALTY TXS False Start (#77 C.Todd) 5 yards from ULM33 to ULM38. NO PLAY. No Huddle-Shotgun #21 I.Mahdi rush middle for 14 yards gain to the ULM24, out of bounds at ULM24.	
		No Huddle-Shotgun #88 D.Hankins rush middle for 9 yards gain to the ULM15 (#35 C.Glass Jr.), 1ST DOWN.	R6
1-10	ULM15	No Huddle-Shotgun #88 D.Hankins rush middle for 2 yards gain to the ULM13 (#35 C.Glass Jr.; #6 T.Hopkins).	110
2-8	ULM13	No Huddle-Shotgun #8 B.Jackson rush left for 8 yards gain to the ULM05 (#2 K.Wilson), 1ST DOWN.	R7
1-G	ULM05	No Huddle-Shotgun #8 B.Jackson rush right for 1 yard loss to the ULM06 (#12 W.Williams Jr.).	
		No Huddle-Shotgun #3 J.McCloud rush middle for 6 yards gain to the ULM00 TOUCHDOWN, clock 12:04.	
	ULM03	#36 M.Shipley kick attempt good (H: #38 D.Nunez, LS: #45 J.Oehrlein). Texas St. 21, ULM 0.	
		6 plays, 33 vards, 02:56	
		(12:04) Timeout.	
	luivo oto	(12:04) #37 B.Franke kickoff 65 yards to the ULM00, Touchback.	
		Ints at 12:04 (12:03) No Huddle-Shotgun #10 A.Armenta pass complete short right to #3 D.Wells caught at ULM24, for 10 yards to the	P1
1-10		ULM35 (#7 C.Mills), out of bounds, 1ST DOWN.	
1-10	ULM35	(11:42) No Huddle-Shotgun #4 J.Jones rush middle for 2 yards gain to the ULM37 (#3 T.Webb; #22 K.Alexander).	
		(10:57) No Huddle-Shotgun #10 A Armenta pass incomplete short middle to #3 D.Wells thrown to TXS47 broken up by #32	X2
		R.Nolan QB hurried by #6 J.Landry PENALTY TXS Roughing The Passer (#6 J.Landry) 15 yards from ULM37 to TXS48,	
1 10 -		1ST DOWN. NO PLAY. (10:52) No. Huddla, Shataun #22, A Hardy rush middla far 2 yarda logo ta tha TXS50 (#14 K Haynaa; #7, C Milla) BENALTY	
1-10	17248	(10:52) No Huddle-Shotgun #22 A.Hardy rush middle for 2 yards loss to the TXS50 (#14 K.Haynes; #7 C.Mills) PENALTY ULM Illegal Formation declined.	
2-12	ULM50	PENALTY ULM Delay Of Game (#10 A.Armenta) 5 yards from ULM50 to ULM45. NO PLAY.	
		(09:55) No Huddle-Shotgun #10 A.Armenta pass complete short right to #80 N.Sullivan Jr. caught at ULM45, for 17 yards to	P3
		the TXS38 (#32 R.Nolan), 1ST DOWN.	
1-10	TXS38	(09:15) No Huddle-Shotgun #22 A.Hardy rush middle for 0 yards to the TXS38 fumbled by #22 A.Hardy at TXS38 forced by	
		#0 B.Bass recovered by TXS #10 J.Polk at TXS38, End Of Play. 5 plays, 37 yards, 02:54	
Texas	St. driv	e starts at 09:10	
		(08:59) No Huddle-Shotgun #21 I.Mahdi rush middle for 3 yards loss to the TXS35 (#28 D.Anderson).	
		(08:21) No Huddle-Shotgun #3 J.McCloud pass complete short right to #21 I.Mahdi caught at TXS30, for 6 yards to the	
		TXS41 (#13 D.Godsey Jr; #12 W.Williams Jr.).	
	TXS41	(07:45) No Huddle-Shotgun #3 J.McCloud sacked for loss of 6 yards to the TXS35 (#14 J.Ware).	
4-13	18535	(07:09) #40 L.Rau punt 35 yards to the ULM30 fair catch by #3 D.Wells at ULM30. 3 plays, -3 yards, 02:07	
ULM d	drive sta	rts at 07:03	
		(07:03) Timeout.	
		(07:03) No Huddle-Shotgun #3 D.Wells rush left for 7 yards gain to the ULM37 (#24 T.Moore), out of bounds.	
2-3	ULM37	(06:30) No Huddle-Shotgun #22 A.Hardy rush middle for 2 yards gain to the ULM39 (#6 J.Landry).	
21		(05:42) Timeout by ULM. (05:42) No Huddle-Shotgun #17 H.Herring rush middle for 2 yards gain to the ULM41 (#2 M.Harris; #20 J.Harris), 1ST	R4
3-1	ULIVI39	DOWN.	N4
1-10	ULM41	(05:07) No Huddle-Shotgun #10 A.Armenta pass incomplete deep right to #3 D.Wells thrown to TXS25.	
2-10	ULM41	(05:02) No Huddle-Shotgun #22 A.Hardy rush middle for 2 yards gain to the ULM43 (#20 J.Harris; #22 K.Alexander).	
		(04:19) No Huddle-Shotgun #10 A Armenta pass incomplete short left to #5 A.Cole thrown to TXS44.	
4-8	ULM43	(04:15) #47 M.Ryan punt 40 yards to the TXS17 #10 J.Hobert return 0 yards to the TXS17 (#4 T.Randle; #21 L.Harris).	
Техас	St driv	6 plays, 13 yards, 02:59	
	TXS17	(04:04) No Huddle-Shotgun #8 B.Jackson rush middle for 6 yards gain to the TXS23 (#97 E.Barquet Jr.).	
	TXS23	(03:47) No Huddle-Shotgun #88 D.Hankins rush middle for 4 yards gain to the TXS27 (#4 T.Randle; #35 C.Glass Jr.), 1ST	R8
		DOWN.	
	TXS27	(03:06) No Huddle-Shotgun #8 B.Jackson rush middle for 2 yards gain to the TXS29 (#97 E.Barquet Jr.; #98 J.Hamlin).	
2-8	TXS29	(02:44) No Huddle-Shotgun #8 B.Jackson pass complete short right to #10 J.Hobert caught at TXS29, for 2 yards to the	
3-6	TXS31	TXS31 fumbled by #10 J.Hobert at TXS31 forced by #2 K.Wilson (#2 K.Wilson), out of bounds. (02:25) No Huddle-Shotgun #3 J.McCloud pass complete short middle to #10 J.Hobert caught at TXS38, for 9 yards to the	P9
0-0	17001	TXS40 (#12 W.Williams Jr.), 1ST DOWN.	15
		(02:00) Timeout.	
	TXS40	(02:00) No Huddle-Shotgun #8 B.Jackson rush middle for 0 yards to the TXS40 (#5 B.Pullen).	
	TXS40	(01:52) No Huddle-Shotgun #8 B.Jackson rush right for 18 yards gain to the ULM42 (#35 C.Glass Jr.), 1ST DOWN.	R10
1-10		(01:36) No Huddle-Shotgun #7 L.Pare rush middle for 2 yards gain to the ULM40 (#28 D.Anderson; #98 J.Hamlin). (01:17) No Huddle-Shotgun #8 B.Jackson pass complete short left to #2 K.Wilson caught at ULM31, for 9 yards to the	P11
2-8		ULM31, End Of Play, 1ST DOWN.	гП
1-10	ULM31	(01:03) No Huddle-Shotgun #8 B.Jackson rush middle for 14 yards gain to the ULM17, out of bounds at ULM17, 1ST	R12
		DOWN.	-
1-10	ULM17	(00:56) No Huddle-Shotgun #8 B.Jackson pass complete short right to #2 K.Wilson caught at ULM22, for 3 yards to the	
07		ULM14 (#4 T.Randle), out of bounds.	
2-7		(00:49) No Huddle-Shotgun #8 B.Jackson pass incomplete short left to #2 K.Wilson thrown to ULM00 QB hurried by #4 T.Randle.	
3-7	ULM14	(00:45) No Huddle-Shotgun #8 B.Jackson rush middle for 12 yards gain to the ULM02 (#2 K.Wilson), 1ST DOWN.	R13
1-G	ULM02	(00:15) No Huddle-Shotgun #8 B.Jackson rush middle for 2 yards gain to the ULM00 TOUCHDOWN, clock 00:12.	-
		#36 M.Shipley kick attempt good (H: #38 D.Nunez, LS: #45 J.Oehrlein).	
		Texas St. 28, ULM 0.	

 Texas St. 28, ULM 0.

 14 plays, 83 yards, 03:52

 (00:12) #37 B.Franke kickoff 65 yards to the ULM00, Touchback.



#### ULM drive starts at 00:12

1-10 ULM25 (00:12) No Huddle-Shotgun #4 J.Jones rush middle for 4 yards gain to the ULM29 (#8 T.Coleman). 1 plays, 4 yards, 00:12

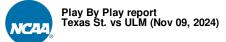
		Time		1st D	owns		Conve	rsions			
Summary	Score	Poss	R	Р	Х	т	3rd	4td	Rushing	Passing	Penalties
Texas St.	14	08:55	6	2	0	8	2-3	0-0	17-89	5-6-0-29	2-20
ULM	0	06:05	1	2	1	4	1-2	0-0	8-17	2-4-0-27	1-5





SECOND QUARTER									TXS				ULN	1
Score									14				0	
FIRST DOWNS									8				4	
RUSHES-YARDS (NET	<b>)</b>								17-89				8-17	,
PASSING YDS (NET)									29				27	
Passes Cmp-Att-Int									5-6-0				2-4-0	)
TOTAL OFFENSE PLA	AYS-YAR	IDS						:	23-118				12-44	4
Fumble Returns-Yards									0-0				0-0	
Punt Returns-Yards									1-0				0-0	
Kickoff Returns-Yards									0-0				0-0	
Interception Returns-Ya	ards								0-0				0-0	
Punts (Number-Avg)									1-35.0				1-40.	0
Fumbles-Lost									1-0				1-1	
Penalties-Yards									2-20				1-5	
Possession Time									08:55				06:0	5
Third-Down Conversion	s								2 of 3				1 of 2	2
Fourth-Down Conversio	ns								0 of 0				0 of (	0
Red-Zone Scores-Chan	ces								2-2				0-0	
	т	EXAS	S ST.							UL	М			
Rushing	No.	Gain	Loss	Net	TD	Lg	Avg	Rushing	No.	Gain	Loss	Net	TD	Lg
Brad Jackson	9	62	1	61	1	18	6.8	Davon Wells	1	7	0	7	0	7
Deion Hankins	3	15	0	15	0	9	5.0	James Jones	2	6	0	6	0	4
smail Mahdi	2	14	3	11	0	14	5.5	Ahmad Hardy	4	4	2	2	0	2
_incoln Pare	1	2	0	2	0	2	2.0	Hunter Herring	1	2	0	2	0	2
Passing	C-A-I	Y	′ds T	D	Lon	g	Sack	Passing	C-A-I	Y	′ds	TD	Long	g
Jordan McCloud	2-2-0		15	0	9		1	Aidan Armenta	2-4-0	1	27	0	17	
Brad Jackson	3-4-0	1	14	0	9		0							
Receiving	TAR	No.	Yards	Y	AC	TD	Long	Receiving	TAR	No.	Yard	s Y/	AC	TD
Kole Wilson	3	2	12	8	3	0	9	Nate Sullivan Jr.	1	1	17	1	7	0
Joey Hobert	2	2	11	4	1	0	9	Davon Wells	2	1	10	1	1	0
Ismail Mahdi	1	1	6	1	1	0	6	Artis Cole	1	0	0	(	C	0
Punting	No.	Yds	Avg	Loi	ng	In20	тв	Punting	No.	Yds	Avg	Lo	ng	In20
Lars Rau	1	35	35.0	35	5	0	0	Makenzie Ryan	1	40	40.0	4	C	1
Punt Returns	No.		Yards		TD	L	.ong	Punt Returns	No.		Yards		TD	
Joey Hobert	1		0		0		0							
Kick Returns	No.		Yards		TD	L	.ong	Kick Returns	No.		Yards		TD	l
Tackles	UA-A	1	Total		Sacks	;	TFL	Tackles	UA-A	1	Total		Sacks	
Chris Mills	1-1		2		0.0		0.5	Carl Glass Jr.	2-2		4		0.0	
Justin Harris	0-2		2		0.0		0.0	Korian Wilson	4-0		4		0.0	
Kalil Alexander	0-2		2		0.0		0.0	Travor Randle	1-2		3		0.0	
	1-0		1		0.0		0.0	Wydett Williams Jr.	2-1		3		0.0	
Brice Bass														



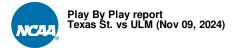


#### **3rd Quarter**

		3rd Quarter	
	M drivo et	#37 B.Franke kickoff 65 yards to the ULM00, Touchback. arts at 15:00	
		(15:00) No Huddle-Shotgun #10 A.Armenta pass complete short middle to #3 D.Wells caught at ULM40, for 15 yards to the ULM40, End Of Play, 1ST DOWN.	P5
1-	10 ULM40	(14:26) No Huddle-Shotgun #22 A.Hardy rush middle for 10 yards gain to the ULM50 (#19 K.Culp; #2 M.Harris), 1ST DOWN.	R6
1- 2-	10 TXS50 9 TXS49	(13:43) No Huddle-Shotgun #22 A.Hardy rush middle for 1 yard gain to the TXS49 (#8 T.Coleman; #22 K.Alexander). (13:08) No Huddle-Shotgun #10 A.Armenta pass complete short left to #2 J.Godfrey caught at ULM46, for 2 yards loss to the ULM49 (#42 T.Jackson), out of bounds.	
3-	11 ULM49	(12:34) No Huddle-Shotgun #10 A.Armenta pass complete short middle to #5 A.Cole caught at TXS40, for 15 yards to the TXS36 (#1 J.Eaton; #12 T.Spears), 1ST DOWN.	P7
2-	10 TXS36 5 TXS31 14 TXS40	(12:01) No Huddle-Shotgun #22 A.Hardy rush middle for 5 yards gain to the TXS31 (#6 J.Landry; #17 D.Ratcliff). (11:27) No Huddle-Shotgun #10 A.Armenta sacked for loss of 9 yards to the TXS40 (#0 B.Bass). (10:42) No Huddle-Shotgun #10 A.Armenta pass complete short right to #0 T.Griffin caught at TXS35, for 6 yards to the TXS34 (#2 M.Harris).	
4-	3 TXS34	(09:55) No Huddle-Shotgun #10 A.Armenta pass complete short left to #6 W.Campbell VI caught at TXS18, for 12 yards to the TXS22 (#24 T.Moore), 1ST DOWN.	P8
	10 TXS22 10 TXS22	(09:10) No Huddle-Shotgun #10 A.Armenta pass incomplete short left to #6 W.Campbell VI thrown to TXS03. (09:05) No Huddle-Shotgun #10 A.Armenta pass complete short left to #88 J.Nixon caught at TXS08, for 14 yards to the TXS08 (#24 T.Moore), out of bounds, 1ST DOWN.	P9
1-		(08:46) No Huddle-Shotgun #22 A.Hardy rush right for 7 yards gain to the TXS01 fumbled by #22 A.Hardy at TXS02 forced by #2 M.Harris recovered by ULM #88 J.Nixon at TXS01, End Of Play.	
2-	G TXS01 TXS03	(07:52) No Huddle-Shotgun #22 A.Hardy rush middle for 1 yard gain to the TXS00 TOUCHDOWN, clock 07:48. #99 M.Larson kick attempt good (H: #33 A.Wells, LS: #48 N.Wilson).	
		Texas St. 28, ULM 7.	
		13 plays, 75 yards, 07:12 (07:48) Timeout.	
		(07:48) #99 M.Larson kickoff 62 yards to the TXS03 #2 K.Wilson return 22 yards to the TXS25 (#35 C.Glass Jr.; #8 C.Fauntroy).	
		ve starts at 07:44	
	10 TXS25 7 TXS28	(07:43) No Huddle-Shotgun #88 D.Hankins rush middle for 3 yards gain to the TXS28 (#4 T.Randle; #8 C.Fauntroy). (07:06) No Huddle-Shotgun #8 B.Jackson pass incomplete short right to #10 J.Hobert thrown to TXS30 broken up by #8 C.Fauntroy.	
3-	7 TXS28	(07:01) No Huddle-Shotgun #8 B.Jackson pass complete short left to #10 J.Hobert caught at TXS27, for 2 yards to the TXS30 (#12 W.Williams Jr.) PENALTY TXS Illegal Block in Back (#77 C.Todd) 10 yards from TXS30 to TXS20.	
	15 TXS20	(06:42) No Huddle-Shotgun #8 B.Jackson pass incomplete deep right to #9 K.Fox thrown to TXS40 broken up by #4 T.Randle QB hurried by #6 T.Hopkins.	
	15 TXS20	4 plays, -5 yards, 01:17	
U	.M drive sta	arts at 06:27	
1	10 ULM37	(06:27) Timeout. (06:27) No Huddle-Shotgun #4 J.Jones rush right for 6 yards gain to the ULM43 (#25 J.Neal).	
2-		(05:51) No Huddle-Shotgun #4 J.Jones rush right for 3 yards loss to the ULM43 (#25 J.Neal).	
3-		(05:45) No Huddle-Shotgun #4 J.Jones rush right for 20 yards gain to the TXS40 (#5 D.Jackson), out of bounds, 1ST DOWN.	R10
1-	10 TXS40	the TXS30 (#25 J.Neal), out of bounds, 1ST DOWN.	P11
2-	10 TXS30 9 TXS29	(05:14) No Huddle-Shotgun #4 J.Jones rush middle for 1 yard gain to the TXS29 (#25 J.Neal; #22 K.Alexander). (04:35) No Huddle-Shotgun #10 A.Armenta rush left for 12 yards gain to the TXS17 (#5 D.Jackson), 1ST DOWN.	R12
1- 2-	10 TXS17 3 TXS15	(04:03) No Huddle-Shotgun #22 A.Hardy rush left for 2 yards gain to the TXS15 (#25 J.Neal; #5 D.Jackson). (03:24) No Huddle-Shotgun #22 A.Hardy rush middle for 14 yards gain to the TXS01 (#32 R.Nolan), 1ST DOWN.	R13
1-	G TXS01 TXS03	(02:43) No Huddle-Shotgun #22 A.Hardy rush middle for 1 yard gain to the TXS00 TOUCHDOWN, clock 02:38. #99 M.Larson kick attempt good (H: #33 A.Wells, LS: #48 N.Wilson).	
	17000	Texas St. 28, ULM 14.	
L		9 plays, 63 yards, 03:49	<u> </u>
		(02:38) Timeout.	
Та	voo St. driv	(02:38) #99 M.Larson kickoff 59 yards to the TXS06 #2 K.Wilson return 19 yards to the TXS25 (#12 W.Williams Jr.).	
		<b>ve starts at 02:32</b> (02:32) No Huddle-Shotgun #8 B.Jackson rush middle for 18 yards gain to the TXS43 (#4 T.Randle; #7 D.Knudsen), 1ST DOWN.	R14
	10 TXS43 11 TXS42	(02:10) No Huddle-Shotgun #21 I.Mahdi rush middle for 1 yard loss to the TXS42 (#18 K.Wells).	
3-	7 TXS46		
4-	7 TXS46	(00:51) #40 L.Rau punt 35 yards to the ULM19 fair catch by #3 D.Wells at ULM19. 4 plays, 21 yards, 01:47	
		arts at 00:45	
1-	10 ULM19	(00:45) No Huddle-Shotgun #10 A.Armenta pass incomplete deep left to #5 A.Cole thrown to ULM45 PENALTY TXS Pass	X14

- 1-10 ULM34
- (00.35) No Huddle-Shotgun #10 A.Armenta pass incomplete deep left to #5 A.Gole thrown to ULM45 PENALTY TXS Pass Interference (#1 J.Eaton) 15 yards from ULM19 to ULM34, 1ST DOWN. NO PLAY.
  (00:35) No Huddle-Shotgun #10 A.Armenta rush middle for 3 yards loss to the ULM31 (#32 R.Nolan; #3 T.Webb).
  (00:00) No Huddle-Shotgun ULM rush middle for 4 yards loss to the ULM27 fumbled by ULM at ULM27 recovered by ULM #4 J.Jones at ULM27, End Of Play. 2-13 ULM31

# POWERED BY genius sports



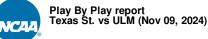
		Time		1st D	owns		Conve	ersions			
Summary	Score	Poss	R	Р	Х	Т	3rd	4td	Rushing	Passing	Penalties
Texas St.	0	03:14	1	0	0	1	0-2	0-0	4-24	1-4-0-2	2-25
ULM	14	11:46	4	5	1	10	2-3	1-1	16-61	7-8-0-70	0-0





THIRD QUARTER									TXS				ULM		
Score									0				14		
FIRST DOWNS									1				10		
RUSHES-YARDS (N	ET)								4-24				16-61		
PASSING YDS (NET	Γ)								2				70		
Passes Cmp-Att-Int									1-4-0				7-8-0	)	
TOTAL OFFENSE P	LAYS-YAF	RDS							8-26				24-13	1	
Fumble Returns-Yard	ls								0-0				0-0		
Punt Returns-Yards									0-0				0-0		
Kickoff Returns-Yard	s								2-41				0-0		
nterception Returns-	Yards								0-0				0-0		
Punts (Number-Avg)								2	-39.0				0-0.0	)	
- umbles-Lost									0-0				3-0		
Penalties-Yards									2-25				0-0		
Possession Time								(	3:14				11:46	6	
Third-Down Conversi	ons							(	) of 2				2 of 3	3	
Fourth-Down Convers	sions							(	) of 0				1 of <sup>-</sup>	I	
Red-Zone Scores-Ch	ances								0-0				2-2		
	٦	EXAS	S ST.							ULI	М				
Rushing	No.	Gain	Loss	Net	TD	Lg	Avg	Rushing	No.	Gain	Loss	Net	TD	Lg	
Brad Jackson	2	22	0	22	0	18	11.0	Ahmad Hardy	8	41	0	41	2	14	
Deion Hankins	1	3	0	3	0	3	3.0	James Jones	4	27	3	24	0	20	
smail Mahdi	1	0	1	-1	0	0	-1.0	Aidan Armenta	3	12	12	0	0	12	
								Julian Nixon	0	0	0	0	0	0	
Passing	C-A-I	Y	′ds T	D	Long		Sack	Passing	C-A-I			TD	Long	I	Sa
Brad Jackson	1-4-0		2 (	)	2		0	Aidan Armenta	7-8-0	-	70	0	15		
Receiving	TAR	No.	Yards	YA	-		Long	Receiving	TAR	No.	Yards			TD	L
Joey Hobert	3	1	2	3	0		2	Davon Wells	1	1	15		0	0	
Konner Fox	1	0	0	0	0		0	Artis Cole	1	1	15		4	0	
								Julian Nixon	1	1	14		0	0	
								Wesley Campbell VI	2	1	12	-	4	0	
Punting	No.	Yds	Avg	Long	-	120	ТВ	Punting	No.	Yds	Avg	Lo	ng	In20	
Lars Rau	2	78	39.0	43		1	0								
Punt Returns	No.		Yards	Т		L	ong	Punt Returns	No.		Yards		TD	L	on
Kick Returns	No.		Yards	Т			ong	Kick Returns	No.		Yards		TD	L	on
Kole Wilson	2		41		0		22								
Tackles	UA-A		Total		acks		TFL	Tackles	UA-/		Total		Sacks		Т
Darius Jackson	3-1		4		0.0		1.0	Carl Fauntroy	0-2		2		0.0		0
James Neal	2-2		4		0.0		0.0	Travor Randle	0-2		2		0.0		0
Max Harris	2-1		3		0.0		0.0	Wydett Williams Jr.	2-0		2		0.0		C
Kalil Alexander	0-2		2		0.0		0.0	Carl Glass Jr.	0-1		1		0.0		C
Qtr Time Scoring	Play														
3rd 07:48 ULM - #2	22 A.Hardy	1 yd ri	ush (#99 N	1.Larso	n kick),	13-	75, 07:12								
3rd 02:38 ULM - #2	22 A.Hardy	1 yd ri	ush (#99 N	/I.Larso	n kick),	9-6	3, 03:49								(





R15

R16

**R16** 

4th Quarter 3-17 ULM27 (15:00) No Huddle-Shotgun #10 A.Armenta sacked for loss of 5 yards to the ULM22 (#22 K.Alexander, #3 T.Webb). 4-22 ULM22 (14:22) #47 M.Ryan punt 43 yards to the TXS35 fair catch by #10 J.Hobert at TXS35. 3 plays, 3 yards, 01:28 Texas St. drive starts at 14:17 1-10 TXS35 (14:16) No Huddle-Shotgun #88 D.Hankins rush middle for 13 yards gain to the TXS48 (#12 W.Williams Jr.; #2 K.Wilson), 1ST DOWN 1-10 TXS48 (13:38) No Huddle-Shotgun #88 D.Hankins rush right for 1 yard gain to the TXS49 (#4 T.Randle; #0 T.Shorter). 2-9 TXS49 (13:00) No Huddle-Shotgun #8 B Jackson pass incomplete short right to #86 T Lyons thrown to ULM49 broken up by #0 T.Shorter. (12:51) Timeout by TXS. (12:51) No Huddle-Shotgun #21 I.Mahdi rush middle for 3 yards gain to the ULM48 (#12 W.Williams Jr.; #4 T.Randle). 3-9 TXS49 4-6 ULM48 (12:06) #40 L.Rau punt 37 yards to the ULM11 fair catch by #3 D.Wells at ULM11. 4 plays, 17 yards, 02:16 ULM drive starts at 12:01 1-10 ULM11 (12:00) No Huddle-Shotgun #10 A.Armenta pass intercepted by #24 T.Moore at ULM33, End Of Play. 1 plays, 0 yards, 00:06 Texas St. drive starts at 11:55 1-10 ULM33 (11:55) No Huddle-Shotgun #88 D.Hankins rush right for 8 yards gain to the ULM25 (#16 S.Langston; #97 E.Barguet Jr.). 2-2 ULM25 (11:15) No Huddle-Shotgun #88 D.Hankins rush middle for 5 yards gain to the ULM20 (#97 E.Barquet Jr.; #8 C.Fauntroy), 1ST DOWN. 1-10 ULM20 (10:35) No Huddle-Shotgun #88 D.Hankins rush middle for 8 yards gain to the ULM12 (#12 W.Williams Jr.). ULM12 (09:53) No Huddle-Shotgun #88 D.Hankins rush right for 1 yard loss to the ULM13 (#4 T.Randle). 2-2 3-3 UI M13 (09:14) Shotgun #88 D.Hankins rush right for 2 yards loss to the ULM15 (#97 E.Barquet Jr.; #12 W.Williams Jr.). ULM15 (08:33) #36 M.Shipley field goal attempt from 32 yards GOOD (H: #38 D.Nunez, LS: #45 J.Oehrlein), clock 08:28. 4-5 Texas St. 31, ULM 14. 6 plays, 18 yards, 03:27 (08:28) Timeout. (08:28) #37 B.Franke kickoff 65 yards to the ULM00, Touchback. ULM drive starts at 08:28 1-10 ULM25 (08:28) No Huddle-Shotgun #10 A.Armenta pass incomplete short left to #5 A.Cole thrown to ULM33. 2-10 ULM25 (08:21) No Huddle-Shotgun #10 A Armenta pass complete short middle to #3 D.Wells caught at ULM37, for 12 yards to the P15 ULM37, End Of Play, 1ST DOWN. 1-10 ULM37 (07:47) No Huddle-Shotgun #10 A.Armenta pass incomplete deep left to #5 A.Cole thrown to TXS40. 2-10 ULM37 (07:42) No Huddle-Shotgun #22 A.Hardy rush middle for 48 yards gain to the TXS15 (#7 C.Mills), 1ST DOWN. 1-10 TXS15 (06:51) No Huddle-Shotgun #22 A.Hardy rush middle for 2 yards gain to the TXS13 (#32 R.Nolan; #6 J.Landry). TXS13 (06:16) No Huddle-Shotgun #10 A.Armenta pass incomplete short middle to #88 J.Nixon thrown to TXS08 QB hurried by 2-8 #17 D.Ratcliff. TXS13 3-8 (06:13) No Huddle-Shotgun #10 A.Armenta pass incomplete short left to #22 A.Hardy thrown to TXS23 QB hurried by #0

B.Bass.

4-8 TXS13 (06:06) #99 M.Larson field goal attempt from 31 yards GOOD (H: #33 A.Wells, LS: #48 N.Wilson), clock 06:02

Texas St. 31, ULM 17.
8 plays, 62 yards, 02:26
(06:02) Timeout.
(06:02) #99 M.Larson kickoff 65 yards to the TXS00, Touchback.
Texas St. drive starts at 06:01
1-10 TXS25 (06:02) No Huddle-Shotgun #88 D.Hankins rush middle for 12 yards gain to the TXS37 fumbled by #88 D.Hankins at TXS42 R17

forced by #13 D.Godsey Jr recovered by TXS #88 D.Hankins at TXS42, out of bounds at TXS37, 1ST DOWN. (05:36) No Huddle-Shotgun #7 L.Pare rush middle for 8 yards gain to the TXS45 (#21 L.Harris; #35 C.Glass Jr.) 1-10 TXS37 TXS45 (04:55) No Huddle-Shotgun #7 L.Pare rush middle for 15 yards gain to the ULM40 (#4 T.Randle; #2 K.Wilson), 1ST DOWN. R18 2-2 1-10 ULM40 (04:11) No Huddle-Shotgun #7 L.Pare rush middle for 2 yards gain to the ULM38 (#6 T.Hopkins). 2-8 ULM38 (03:28) No Huddle-Shotgun #7 L.Pare rush middle for 2 yards gain to the ULM36 (#98 J.Hamlin). 3-6 ULM36 (02:44) No Huddle-Shotgun #8 B.Jackson rush right for 14 yards gain to the ULM22 (#6 T.Hopkins; #1 C.Vigers), 1ST R19 DOWN. (02:00) Timeout. (02:00) No Huddle-Shotgun #8 B.Jackson rush middle for 7 yards gain to the ULM15 (#35 C.Glass Jr.; #97 E.Barquet Jr.). 1-10 ULM22 ULM15 (01:18) No Huddle-Shotgun #7 L.Pare rush middle for 3 yards gain to the ULM12 (#35 C.Glass Jr.; #5 B.Pullen), 1ST R20 2-3 DOWŃ. (01:09) Timeout by ULM. (01:09) No Huddle-Shotgun #7 L.Pare rush middle for 1 yard loss to the ULM13 (#21 L.Harris). 1-10 ULM12 (01:02) Timeout by ULM. 2-11 ULM13 (01:02) No Huddle-Shotgun #8 B.Jackson rush left for 13 yards gain to the ULM00 TOUCHDOWN, clock 00:56, 1ST DOWN. R21 ULM03 #36 M.Shipley kick attempt good (H: #38 D.Nunez, LS: #45 J.Oehrlein) Texas St. 38, ULM 17.

## 10 plays, 75 yards, 05:05

(00:56) #37 B.Franke kickoff 65 yards to the ULM00, Touchback.

ULM drive starts at 00:56

1-10 ULM25 (00:55) No Huddle-Shotgun #10 A.Armenta pass incomplete deep right to #0 T.Griffin thrown to TXS46 broken up by #31 K.Pearson.

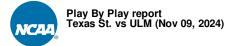
2-10 ULM25 (00:49) No Huddle-Shotgun #26 B.Galloway rush right for 7 yards gain to the ULM32 (#42 T.Jackson), out of bounds.

3-3 ULM32 (00:45) No Huddle-Shotgun #10 A.Armenta pass incomplete short right to #26 B.Galloway thrown to ULM28.

ULM32 (00:42) No Huddle-Shotgun #26 B.Galloway rush middle for 5 yards gain to the ULM37 (#25 J.Neal; #29 T.Payne), 1ST R17 4-3 DOWN.

1-10 ULM37 (00:24) No Huddle-Shotgun #26 B.Galloway rush left for 13 yards gain to the ULM50 (#26 M.Boudoin III; #55 N.Huerta), R18





1ST DOWN.
 1-10 ULM50 (00:03) No Huddle-Shotgun #10 A.Armenta pass complete short middle to #6 W.Campbell VI caught at TXS39, for 8 yards to the TXS42 (#23 A.Atwood).

6 plays, 33 yards, 00:56

		Time		1st D	owns		Conve	ersions			
Summary	Score	Poss	R	Р	Х	т	3rd	4td	Rushing	Passing	Penalties
Texas St.	10	10:49	7	0	0	7	1-3	0-0	18-110	0-1-0-0	0-0
ULM	3	04:11	3	1	0	4	0-3	1-1	6-70	2-9-1-20	0-0





FOURTH QUARTER									XS				ULN	l	
Score									10				3		
FIRST DOWNS									7				4		
RUSHES-YARDS (NET)	)							18	-110				6-70	)	
PASSING YDS (NET)									0				20		
Passes Cmp-Att-Int								0	-1-0				2-9-1	l	
TOTAL OFFENSE PLA	YS-YAF	RDS						19	-110				15-9	)	
Fumble Returns-Yards									0-0				0-0		
Punt Returns-Yards								(	0-0				0-0		
Kickoff Returns-Yards									0-0				0-0		
Interception Returns-Ya	rds								1-0				0-0		
Punts (Number-Avg)								1-	37.0				1-43.	0	
Fumbles-Lost									1-0				0-0		
Penalties-Yards									0-0				0-0		
Possession Time								10	0:49				04:1	1	
Third-Down Conversions	6							1	of 3				0 of 3	3	
Fourth-Down Conversior	าร							0	of 0				1 of	1	
Red-Zone Scores-Chanc	ces							:	2-2				1-1		
	т	EXAS	S ST.							ULI	M				
Rushing	No.	Gain	Loss	Net	TD	Lg	Avg	Rushing	No.	Gain	Loss	Net	TD	Lg	Avg
Deion Hankins	8	47	3	44	0	13	5.5	Ahmad Hardy	2	50	0	50	0	48	25.0
Brad Jackson	3	34	0	34	1	14	11.3	Bennett Galloway	3	25	0	25	0	13	8.3
Lincoln Pare	6	30	1	29	0	15	4.8	Aidan Armenta	1	0	5	-5	0	0	-5.0
Ismail Mahdi	1	3	0	3	0	3	3.0								
Passing	C-A-I		(ds 1	ГD	Long	I	Sack	Passing	C-A-I	Y	ds <sup>·</sup>	D L	Long	3	Sack
Brad Jackson	0-1-0		0	0	0		0	Aidan Armenta	2-9-1	2	20	0	12		1
Receiving	TAR	No.	Yards	Y/	AC	TD	Long	Receiving	TAR	No.	Yards	5 Y/	AC	TD	Long
Titus Lyons	1	0	0	(	0	0	0	Davon Wells	1	1	12	(	C	0	12
								Wesley Campbell VI	1	1	8	-	3	0	8
								Tyler Griffin	2	0	0	(	)	0	0
								Artis Cole	2	0	0	(	)	0	0
Punting	No.	Yds	Avg	Loi	ng	In20	ТВ	Punting	No.	Yds	Avg	Lo	ng	In20	тв
Lars Rau	1	37	37.0	37	7	1	0	Makenzie Ryan	1	43	43.0	43	3	0	0
Punt Returns	No.		Yards		TD	L	.ong	Punt Returns	No.		Yards		TD	L	ong
Kick Returns	No.		Yards		TD	L	.ong	Kick Returns	No.			TD		Long	
Tackles	UA-A	۹.	Total		Sacks		TFL	Tackles	UA-	A	Total		Sacks		
Amarion Atwood	1-0		1	0.0			0.0	Earl Barquet Jr.	0-4		4		0.0	0.5	
Chris Mills	1-0		1		0.0		0.0	Travor Randle	1-3		4		0.0		1.0
James Neal	0-1		1		0.0		0.0	Wydett Williams Jr.	1-3		4		0.0		0.5
Jo'Laison Landry	0-1		1		0.0		0.0	Carl Glass Jr.	0-3		3		0.0		0.0
Qtr Time Scoring Pl															V-H
4th 08:28 TXS - #36 M		v 32 v	d FG. 6-1	8. 03:2	27										3-0
4th 06:02 ULM - #99 I	•														3-3
				_,											00

